Book 2



BASIC ENGLISH CRAMMAR



for English Language Learners




BASIC ENGLISH GRAMMAR

Book

2

for English Language Learners

Howard Sargeant



First published in the United States by Saddleback Educational Publishing, 3 Watson, Irvine, CA 92618 by arrangement with Learners Publishing Pte Ltd, Singapore

Copyright ©2007 by Saddleback Educational Publishing. All rights reserved. No part of this book may be reproduced in any form or by any means, electronic or mechanical, including photocopying, recording, or by any information storage and retrieval system, without the written permission of the publisher.

ISBN 1-59905-203-2 Printed in the United States of America 13 12 11 10 09 08 07

Note to the Student from the Publisher

Grammar is a very old field of study. Did you know that the sentence was first divided into subject and verb by Plato, the famed philosopher from ancient Greece? That was about 2,400 years ago! Ever since then, students all over the world have found it worthwhile to study the structure of words and sentences. Why? Because skill in speaking and writing is the hallmark of all educated people.

Lesson by lesson, this book provides basic instruction in the eight parts of speech—nouns, pronouns, verbs, adjectives, adverbs, prepositions, conjunctions, and interjections—as well as the standard patterns of English sentences.

All students of English, be they native speakers or those who are studying English as a second language, will profit from the fundamental introduction and review of grammar provided by SADDLEBACK'S BASIC ENGLISH GRAMMAR 1 and 2. Helpful marginal notes throughout the books have been provided to reinforce existing skills and call attention to common problem areas.

We wish you every success in your pursuit of English proficiency.

What you'll find in this book

1	Nouns	7–23
	Common Nouns	7
	Proper Nouns	8
	Singular Nouns	11
	Plural Nouns	11
	Collective Nouns	17
	Masculine and Feminine Nouns	20
	The Possessive Form of Nouns	22
2	Pronouns	24–31
	Personal Pronouns	24
	Reflexive Pronouns	26
	Possessive Pronouns	27
	Demonstrative Pronouns	27
	Interrogative Pronouns	28
	Indefinite Pronouns	28
3	Adjectives	32–43
	Kinds of Adjectives	32
	The Order of Adjectives	33
	Adjective Endings	35
	Describing What Something Is Made of	37
	The Comparison of Adjectives	39
	Adjective Phrases	42
4	Determiners	44–51
	The Articles	44
	Using Nouns without Articles	45
	Demonstrative Determiners	46
	Quantifying Determiners	47
	Interrogative Determiners	49
	Possessive Determiners	49
	Numbers	50
	Using Determiners Together	50

5	Verbs and Tenses	52–87
	Subject and Verb Agreement	52
	Transitive and Intransitive Verbs	55
	The Simple Present Tense	58
	am, is and are	59
	there is <i>and</i> there are	60
	The Present Progressive Tense	63
	The Simple Past Tense	65
	was and were	66
	Irregular Verbs	67
	The Past Progressive Tense	70
	have, has and had	71
	The Present Perfect Tense	73
	Irregular Past Participles	73
	The Future Tense	77
	do, does and did	80
	The Infinitive	83
	The Imperative Form of Verbs	84
	Gerunds	85
6	Auxiliary Verbs	88–94
	can <i>and</i> could	88
	will and would	89
	shall <i>and</i> should	89
	ought to	90
	must	90
	may and might	90
	Verb Phrases	91
7	Adverbs and Adverb Phrases	95–100
	Adverbs of Manner	95
	Adverbs of Time	96
	Adverbs of Place	96
	Adverbs of Frequency	97
	Adverbs of Duration	97
	Adverbs of Emphasis	98
8	Prepositions and Prepositional Phrases	101–108
	Preposition or Adverb?	101
	Prepositions of Place	102
	Prepositions of Time	102
	Prepositions of Direction	103
	Prepositions with Special Uses	103
	Prepositions with Adjectives, Verbs or Nouns	105

9	Conjunctions	109–117
	and, but <i>and</i> or	109
	Conjunctions Linking Phrases	110
	Conjunctions with Lists	110
	Conjunctions That Join Sentences	111
	Other Words for and	111
	Other Words for <i>but</i>	112
	Other Words for <i>or</i>	112
	Conjunctions of Time	113
	Conjunctions of Place	113
	Conjunctions of Reason	114
	Conjunctions of Purpose	114
10	Sentences	118–133
	Four Kinds of Sentence	118
	Sentences with Objects	119
	Verbs with Two Objects	120
	Verbs with No Object	120
	Simple Sentences	123
	Compound Sentences	123
	Conditional Sentences	124
	Positive and Negative Sentences	124
	Questions	128
	Question Tags	130
11	Direct and Indirect Speech	134–139
	Direct Speech	134
	Indirect Speech	134
	Indirect Commands	135
	Indirect Questions	136
12	Punctuation	140–148
	Punctuation Marks: period, comma, question mark,	140-140
	exclamation point, apostrophe, quotation marks, colon	140
	Capital Letter	144
A T:	et of Irrecular Varbs	140 150
7 <i>Ll</i> S	st of Irregular Verbs	149–152

1 Nouns

There are two main types of nouns: common nouns and proper nouns.

Common Nouns

Words for people, places and things are called **common nouns**.

These common nouns are words for things.

ruler	chair	hammer	bicycle	truth
pen	table	saw	ship	calculator
crayons	sofa	axe	truck	television
pencil	loyalty	drill	ferry	fridge
book	lamp	ladder	train	cooker
dictionary	carpet	lawnmower	bus	computer
courage	telephone	spade	laziness	printer

These common nouns are words for **animals**. Notice that special names for **young animals** are included.

animal	its young	animal	its young
dog	puppy	fox	cub
cat	kitten	elephant	calf
cow	calf	kangaroo	joey
horse	foal	bear	cub
sheep	lamb	lion	cub
goat	kid	tiger	cub
frog	tadpole	whale	calf

These common nouns are words for places.

bank hotel	airport gas station	school university	post office police station
library	park	office	restaurant
museum	farm	mosque	supermarket
mall	Z00	temple	stadium
theater	factory	shop	synagogue
hospital	nursery	gym	church

Nouns: Proper Nouns

These common nouns are words for **people** who do certain things.

singer	manager	sailor	gardener
dancer	secretary	pilot	police officer
artist	teacher	driver	plumber
photographer	doctor	writer	farmer
magician	dentist	friend	clerk
athlete	lawyer	brother	technician

Proper Nouns

The names of particular people, places and things are **proper nouns**. They always **begin with a capital letter**.

These **people's names** are proper nouns.

Robin Hood	Florence Nightingale	Mom	Miss Park
Aladdin	Muhammad Ali	Dad	Mrs. Taylor
Frankenstein	George Washington	Granny	Mr. Young
Harry Potter	David Beckham	Grandad	Dr. Lee
Santa Claus	Julia Roberts	Uncle David	Professor Raj
Mahatma Gandhi	Nelson Mandela	Aunt Diana	Jose
Confucius	Alex Rodriguez	Ms. Hall	Yang Ming

The names of the **days of the week** and the **months of the year** are proper nouns.

days of the week	mor	nths
Monday Tuesday Wednesday Thursday Friday Saturday Sunday Sunday Sunday Monday Monday Monday Monday Tuesday Thursday Thursday Saturday Saturday	January February March April May June	July August September October November December

Nouns: Proper Nouns

The names of **special days** and **celebrations** are also proper nouns.

New Year's Day

Mother's Day

Independence Day

Valentine's Day

Labor Day

Ramadan

Veterans' Day

Thanksgiving

Memorial Day

Halloween

Christmas

Yom Kippur

The names of famous places, buildings and monuments are proper nouns.

Big Ben the Empire State Building

the Sphinx the Taj Mahal
Graceland the Eiffel Tower

the Grand Canyon the Golden Gate Bridge
the Sydney Opera House the Great Wall of China
Buckingham Palace Chaco Canyon Pueblo
the Leaning Tower of Pisa the Statue of Liberty

The names of **people who live in a particular country** are also proper nouns.

country	people	country	people
Afghanistan	Afghans	Samoa	Samoans
Australia	Australians	New Zealand	New Zealanders
Britain	the British	Pakistan	Pakistanis
China	the Chinese	the Philippines	Filipinos
France	the French	Russia	Russians
Germany	Germans	Nicaragua	Nicaraguans
India	Indians	South Africa	South Africans
Indonesia	Indonesians	Spain	Spaniards
Italy	Italians	Switzerland	the Swiss
Japan	the Japanese	Thailand	Thais
Korea	Koreans	USA	Americans
Malaysia	Malaysians	Vietnam	the Vietnamese

Write each common noun under the correct heading.

theater	lion	father	brother
doctor	restaurant	builder	stove
elephant	kangaroo	museum	library

things	animals	places	people
			<i></i>

Exercise 2

Underline the common nouns and circle the proper nouns in these sentences.

- 1. I told Uncle John about my accident.
- 2. Kim and Stephanie wore masks on Halloween.
- 3. The lawnmower is broken.
- 4. We're going to the movies tomorrow.
- 5. The lion is playing with one of its cubs.
- 6. My sister's favorite soccer player is David Beckham.
- 7. I'm watching a videotape about the Sahara Desert.
- 8. The tourists visited Rome and saw the Colosseum.
- 9. Does this bus go to the stadium?
- 10. We're reading a story about a boy called Harry Potter.

Exercise 3

Read the following passage containing common nouns and proper nouns. Put a **C** in the box after a common noun and a **P** in the box after a proper noun.

Mr. Peters		lives in Maine	in a	big house	k	y the	sea		. He ha	s thre	ee cats	
and a dog		. He likes to tro	avel to di	ifferent cou	ıntrie	s	. Las	t Cł	nristmas		, he we	ent
to Paris	c	and saw the Eiffe	l Tower	. He en	joyed	l eatii	ng Fre	nch	food	in	nice	
restaurant	ts											

Singular Nouns

Nouns can be singular or plural.

When you are talking about just one thing or person, use a **singular noun**. For example:

a tent	a park	an idea
a taxi	a doctor	an oven
a house	a lady	an exercise

Plural Nouns

Use a **plural noun** when you are talking about two or more people, places or things.

Just add **s** to make most nouns plural.

singular	plural	singular	plural
a computer	computers	a mountain	mountains
a chair	chairs	a river	rivers
a train	trains	an envelope	envelopes
a player	players	an insect	insects
a teacher	teachers	an oven	ovens
a taxi	taxis	an uncle	uncles

Notes

■ Words called **articles** or **determiners** are used to signal nouns.

a rivera an armchairbiscuitsa castlean ideafive eggs

The article an is used before nouns that begin with the vowels a, e, i, o and u.

an artist an eye an insect

an oven **an** umbrella

- The article **a** is used before nouns that begin with the other letters, called **consonants**. But some words don't follow these rules.
 - *a* uniform, a unit, a user: **a**, not **an**, is used because the vowel **u** in these words is pronounced like the word **you**;
 - an hour, an heir, an honor: **an**, not **a**, is used because the consonant **h** in these words is not pronounced.

Nouns that end in s, ss, ch, sh or x, are made plural by adding es.

singular	plural	singular	plural
bu s	buses	sandwi ch	sandwiches
gla ss	glasses	wit ch	witches
dre ss	dresses	bru sh	brushes
bran ch	branches	fla sh	flashes
chur ch	churches	bo x	boxes
bea ch	beaches	fo x	foxes

Most nouns that end in **y** are made plural by changing the **y** to **i** and adding **es**.

singular	plural
baby	babies
family	families
story	stories
teddy	teddies
fairy	fairies
puppy	puppies
housefly	houseflies
library	libraries
city	cities
lily	lilies
party	parties
dictionary	dictionaries

Nouns that have a **vowel** before the **y** are made plural by simply adding **s** at the end.

singular	plural	singular	plural
key	keys	day	days
monkey	monkeys	tray	trays
donkey	donkeys	runway	runways
toy	toys	chimney	chimneys
boy	boys	trolley	trolleys
cowboy	cowboys	valley	valleys

Many nouns that end in f are made plural by changing the f to v and adding es.

singular	plural
half	halves
leaf	leaves
shelf	shelves
wolf	wolves
thief	thieves
shelf wolf	shelves wolves



But some nouns that end in ${\bf f}$ are made plural simply by adding ${\bf s}$.

singular	plural
chief	chiefs
roof	roofs
handkerchief	handkerchiefs
cliff	cliffs
puff	puffs



Some nouns that end in **f** can be made plural in **two ways**.

singular	plural
scarf hoof	scarfs or scarves
dwarf	hoofs <i>or</i> hoo ves dwarfs <i>or</i> dwar ves
wharf	wharf s or whar ves



Most nouns that end in **fe** are made plural by changing the **f** to **v** and adding **s**.

singular	plural
knife	knives
wife	wives
life	lives
midwife	midwives




Most nouns that end in **o** are made plural by adding **s**.

singular	plural
video	video s
hippo	hippo s
zoo	zoo s
kangaroo	kangaroo s

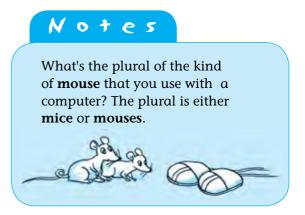
But other nouns that end in **o** are made plural by adding **es**.

singular	plural
tomato	tomato es
potato	potato es
hero	hero es



Some nouns change spelling from the singular form to the plural.

		_
singular	plural	
man	men	
woman	women	
child	children	
person	people	
mouse	mice	
tooth	teeth	
foot	feet	
goose	geese	



The plural form of some nouns is the same as the singular form.

singular	plural
sheep	sheep (not sheeps)
deer	deer (not deers)
fish	fish (not fishes)
aircraft	aircraft (not aircrafts)
salmon	salmon (not salmons)



When you are talking about different kinds of **fish**, the plural can be **fishes**, for example:

the various fishes of the Indian Ocean

Some nouns are *always* plural.

trousers	glasses
shorts	spectacles
jeans	goggles
pants	scissors
tights	binoculars
paiamas	pliers

Some nouns are *usually* plural.

shoes	chopsticks
sandals	gloves
slippers	clogs
boots	socks

Notes

You can use **a pair of** with these plural nouns. For example:

- a pair of trousersa pair of pantsa pair of glassesa pair of scissorsa pair of chopsticks
- a pair of sandalsa pair of gloves



Exercise 4

Underline all the nouns in the following sentences. Are they **common** or **proper nouns**? Put a checkmark in the correct box.

		common nouns	proper nouns
1.	Do you like cheese?		
2.	They stood next to the Niagara Falls.		
3.	May I borrow your umbrella?		
4.	The ambulance was driving very fast.		
5.	Carl did not agree with them.		
6.	She loves to visit Disneyland.		
7.	Would you like some more water?		
8.	The fog was very thick.		
9.	May I invite Tom to join us?		
0.	My car is very old.		

Read the following passage. Write \boldsymbol{S} in the box after each singular noun and \boldsymbol{P} in the box after each plural noun.

Our teacher is a very nice lady . She's very kind to all the children in the
class and she tells us very funny stories . Yesterday, she told a story about
the animals on a farm They all had a race The pigs and sheep ran
faster than the ducks and cows , but the heroes of the story were the
mice . They were faster than all the other animals , even though they had the
shortest legs !

Exercise 6

Read the following passage. Notice that the plural nouns are missing. Write the correct plural form of the singular nouns in parentheses. The first one has been done for you.

Three _	ladies	(lady) in pink	(dress) took their	(baby)
for a w	alk in the zoc	o. They saw four	(giraffe), three	(hippo),
two		(kangaroo) and an elep	hant. They walked for so long t	hat their
	(foo	t) became sore, so they s	sat down on a bench for a rest	near some
	(mo	nkey). The	(monkey) were playing with	cardboard
	(box	x) and throwing	(stick) at each other. Af	ter a while, the
	(lad	y) looked at their	(watch) and decided i	t was time to go
home.				

Collective Nouns

Words for groups of people, animals or things are called **collective nouns**.

Here are some collective nouns for groups of people.

a family a crew

a team a club

a community a committee a choir a company a band a gang

an orchestra the government

an audience the army

Collective nouns may be used with a **singular verb** or with a **plural verb**. If the group is acting as a single unit, use a singular verb. If group members are acting as individuals, use a plural

verb. For example:

The crowd was orderly.

or

The crowd were clapping, yelling and cheering.

Notes

Always use a plural verb with the collective nouns, **people** and **the police**. For example:

Those people **live** (not lives) in Asia.

The police **have caught** (*not* has caught) the thief.

Here are more collective nouns you can use for groups of people.

a **crowd** of shoppers a **gang** of thieves a **company** of actors a **panel** of judges a **class** of schoolchildren a **platoon** of soldiers

Many groups of animals have their own special collective nouns.

a herd of cattlea pack of wolvesa litter of puppiesa flock of birdsa pride of lionsa troop of monkeysa drove of sheepa pod of dolphinsa brood of chickensa gaggle of geesea school of fisha swarm of bees

Nouns: Collective Nouns

a bunch of bananas a cluster of grapes a bunch of flowers a bouquet of flowers a range of mountains a fleet of ships a fleet of vehicles	a deck of cards a flight of steps a suite of rooms a suite of furniture a set of tools a string of beads a grove of trees
Some nouns name the amount	or form of something.
a loaf of bread a ball of string	a bar of soap a bar of chocolate
The words a piece of mean a si	ngle serving or part of something.
a slice/piece of bread a piece/square of chocolate a sheet/piece of paper a piece of information	a slice/piece of cheese a slice/piece of cake a piece of chalk a piece of advice
Exercise 7	
Read the following passage. Write the Remember that sometimes there are	e missing collective nouns in the blank spaces. two words you can use.
Mom took Kate, Rudy and Derrick to the	e zoo. The zoo was very busy. A
of people had gathered round the monk	eys. One of the monkeys had a
of bananas. Watching the monkey eat n	nade the children feel hungry. Mom took a
of bread and some	of cheese out of the picnic hamper
and everyone made sandwiches. After e	eating the sandwiches, the children had two
of chocolate each. Rudy	wanted to give one piece to a monkey, but the
zookeeper gave Rudy a very useful	of advice. "Monkeys may look friendly,
but sometimes they are very fierce," he	said.

Some groups of things also have their own special collective nouns.

Read the sentences. Does the collective noun indicate a group acting together as a single unit? If so, circle the singular verb. Does the collective noun indicate a group in which each member acts individually? Circle the plural noun.

- 1. The jury (were/was) arguing about the importance of evidence.
- 2. A whole company of soldiers (is/are) marching in the parade.
- 3. A gaggle of geese (is/are) running every which way in the barnyard.
- 4. Those people (live/lives) in North America.
- 5. The police (has/have) arrested the suspect.
- 6. That troupe of actors always (stay/stays) at the Grand Hotel.
- 7. The committee (is/are) handing in their ballots.
- 8. Our school band (play/plays) many lively marches.
- 9. A big colony of ants (lives/live) under the front porch.
- 10. The government (are/is) entitled to collect taxes.

Exercise 9

Complete each phrase with a noun from the box that names a part or an amount of something.

	bushel drop	scoop grain	ream pinch	pair galaxy
1. a		of stars	5. a	of potatoes
2. a		of sand	6. a	of bookends
3. a		of paper	7. a	of ice cream
4. a		of salt	8. a	of rain

Masculine and Feminine Nouns

Masculine nouns are words for men, boys and male animals.
Feminine nouns are words for women, girls and female animals.

masculine	feminine	masculine	feminine
boy	girl	nephew	niece
man	woman	king	queen
father	mother	prince	princess
son	daughter	emperor	empress
brother	sister	wizard	witch
husband	wife	actor	actress
grandfather	grandmother	policeman	policewoman
uncle	aunt	waiter	waitress

Many nouns are used for both males and females. They are called **common gender nouns**.

teacher	baby	doctor	scientist
pupil	parent	astronaut	president
child	cousin	dancer	manager

With animals, there is one general word for the animal and special words for the male and the female. Sometimes the word for the male animal is the same as the general word. Sometimes the word for the female animal is the same as the general word.

animal	masculine	feminine	
rabbit	buck	doe	me all
horse	stallion	mare	The second
sheep	ram	ewe	TITE TOTAL
pig	boar	sow	BABA
chicken	rooster	hen	1 1 1 1 1 1 1 1 1 1 1 1 1 1 1 1 1 1 1
duck	drake	duck	
cattle	bull	cow	\$ 30 m
goose	gander	goose	2 P-29-
fox	fox	vixen	
tiger	tiger	tigress (
lion	lion	lioness	

Complete the crossword puzzle with the correct masculine or feminine nouns.

ACROSS				DOWN										
	masc	uline		femi	nine			ma	sculin	е	fei	minin	е	
3.	bull						1.				а	ctress		
5.	man							. wai			_			_
6.	fox							hus			_			_
9.				prir	ncess			. nep	new			unt		_
10.				emį	press							oose		
12.	stallic	n												
13.	broth	er												
14.	king													
15.				duc										
16.				wite	ch									
	1										2			
	3				4			5						
				6			7							
			8											
9							10							
J							10							
						11								
					12				13					
14														
						15								
		16												

The Possessive Form of Nouns

Use the possessive form of a noun to show ownership.

To make the possessive form, put an **apostrophe** and an **s** 's after **a** singular noun.

This is my bed and that is **Peter's** bed.

We all like **Dad's** cooking.

It is my job to collect **everybody's** plate after the meal.

The flies are buzzing around the horse's tail.

This is **Susan and Jenny's** room.

This is **Tom's** hat and that is **Tom's father's** hat.

Notes

How do you make the possessive form when two names linked by **and** are the owners? Put an 's after the second name only. For example:

Katy and Mike's house is very big. (= *the house that belongs to both Katy and Mike*)

Joe and Sarah's dad works at the shoe factory. (= *He is Joe's dad and he is also Sarah's dad.*)

Sometimes two possessive forms with 's appear together, one after the other:

This is **John's brother's** ball. (= *The ball belongs to John's brother.*)

Paul's teacher's house has a swimming pool. (= the house that belongs to Paul's teacher)

After **plural nouns** that don't end in **s**, use an **apostrophe** and an **s** 's to make the possessive form.

The **children's** room is always messy.

Some **people's** houses are bigger than ours.

Rats' tails are longer than **mice's** tails.

Men's voices are deeper than women's voices.

After **plural nouns** that end in **s**, just add an apostrophe **s'**.

The **pupils'** desks are arranged in rows.

The **boys'** bedroom is bigger than the **girls'** bedroom.

The strong winds destroyed all the farmers' crops.

Mice's tails are shorter than rats' tails.

Notes

When a name ends in s, you can make the possessive form in either of two ways: add an apostrophe and an s \r s, or add just an apostrophe \r . For example:

This is **James's** house. or This is **James'** house. Which is **Charles's** bike? or Which is **Charles'** bike?

Exercise 11

Read the following passage. The possessive nouns are missing. Write the correct **possessive form of the nouns** in parentheses. The first one has been done for you.

Peter is spending the	day at <u>I om's</u> (Tom) ho	use. Peter likes Tom's family. He
especially likes	(Tom's mom) cooking! The boys play lots of games
together.		
(Tom) sister doesn't like	(Tom and Peter) games.
She is playing by her	self. Sometimes the	(boys) games become so noisy
that Mom tells them	to go and play in the garden	(Tom) dog is in the
garden, lying in the s	unshine. Tom wants to play with	the dog, but Peter is afraid of the
(dog)) big teeth and sharp claws.	
At 7 o'clock,	(Peter) dad arrives in his	s car to take Peter home. Tom says he
likes	(Peter's dad) new car.	(Peter) dad says that
bo'll take Tom for a ri	ide in it cometime	

2 Pronouns

A **pronoun** is a word that **takes the place of a noun.** There are different kinds of pronouns.

Personal Pronouns

Personal pronouns may be used as:

- the **subject** of a verb, or
- the object of a verb.

Subject Pronouns

The **subject** of a verb **does the action of the verb**. The personal pronouns **I**, **you**, **he**, **she**, **it**, **we** and **they** can all be used as the subject of a verb. Study the following two sentences:

Lisa likes cats. She has four cats.

In the first sentence, the proper noun **Lisa** is the subject of the verb *likes*. In the second sentence, the pronoun **she** is the subject of the verb *has*.

Here are some more pairs of sentences that show **personal pronouns used as subjects** of verbs.

My name is Michael. I am fourteen.

My father works hard. He works in a factory.

My sister is older than me. She is twelve.

Our dog is very naughty. It likes to chase cats.

Bob, you are a bad dog!

David and I are playing football. We like sports.

Jim and Jeff are my brothers. They are older than I am.

Object Pronouns

The **object** of a verb receives the action of the verb. The personal pronouns me, you, him, her, it, us and them can all be used as the object of a verb. Look at the following two sentences:

Lisa likes cats. She likes to stroke them.

In the first sentence, the noun **cats** is the object of the verb *likes*. In the second sentence, the pronoun **them** is the object of the verb *stroke*.

Here are some more pairs of sentences that show **personal pronouns used as objects** of verbs.

I'm doing my homework. Dad is helping me.

Goodbye, children! I'll call **you** later.

Where is John? I need to speak to him.

Miss Garcia is very nice. All the children like her.

The car is very dirty. Mom is cleaning it.

Uncle Harry called Mary to ask **her** a question.

My chocolates are all gone. Someone has eaten them.

First Person, Second Person and Third Person

In grammar, the person who is speaking is called the **first person**. The one spoken to is called the **second person**, and the one spoken about is called the **third person**.

Here is a table to help you remember which pronouns to use.

	subject	object
first person singular second person singular third person singular	l you he she it	me you him her it
first person plural second person plural third person plural	we you they	us you them

Reflexive Pronouns

Reflexive pronouns are words that refer to the noun or pronoun that is the subject of the verb. The words myself, yourself, himself, herself, itself, ourselves, yourselves and themselves are reflexive pronouns.

My brother built this computer **himself**.

Be careful not to cut yourself with that knife.

John was looking at **himself** in the mirror.

Kate fell and hurt herself.

Our cat washes itself after every meal.

We baked the cake by **ourselves**.

Come in, everybody, and find yourselves a seat.

The children cleaned their room all by **themselves**.

Bears like to rub **themselves** against a tree.

The bird washed **itself** by splashing in a puddle.

The players train every day to keep **themselves** fit.

Have **yourselves** a good time.

Here is a table to help you remember which **reflexive pronoun** to use with which personal pronoun.

singular personal pronoun	reflexive pronoun	plural personal pronoun	reflexive pronoun
I (subject pronoun)	myself	we (subject pronoun)	ourselves
me (object pronoun)	myself	us(object pronoun)	ourselves
you (subject/object pronoun)	yourself	you (subject/object pronoun)	yourselves
he (subject pronoun)	himself	they (subject pronoun)	themselves
him (object pronoun)	himself	them (object pronoun)	themselves
she (subject pronoun)	herself		
her (object pronoun)	herself		
it	itself		

Possessive Pronouns

Possessive pronouns are used to talk about things that belong to people. The words mine, yours, his, hers, ours and theirs are possessive pronouns.

This book is mine.

Have you lost **yours**, Tom?

This pen is **mine** and that one is **his**.

Sarah has lost her cat. Is this cat hers?

I can see our car, but where is yours?

We've had our lunch, but they haven't had theirs.

Here is a table to help you remember which possessive pronoun to use with which personal pronoun.

singular personal pronoun	possessive pronoun	plural personal pronoun	possessive pronoun
I, me	mine	we, us	ours
you	yours	you	yours
he, him	his	they, them	theirs
she, her	hers	-	

Demonstrative Pronouns

Demonstrative pronouns are used for pointing out things. The words **this**, **that**, **these** and **those** are demonstrative pronouns.

This is my desk.

This is the Mings' house.

That is my friend's house.

That's my mother's car.

You'll have to work harder than this.

We can do better than that.

It's raining again. This is awful!

Who is that knocking at the door?

Hi, Kathleen. This is Michael.

These are my pets.

These are sheep but those are goats.

Those are horses.

Notes

- Use this and these when you are talking about things near you.
- Use that and those when you are talking about things farther away.

Interrogative Pronouns

Interrogative pronouns are used to ask questions. The words who, whose, what, which and whom are interrogative pronouns.

Who used all my paper?

Who is Mom talking to?

Who are those people?

Whose pen is this?

Whose are these shoes?

What is your brother's name?

What does Tom want?

What is the date today?

What do you want to be when you grow up?

Which of these desks is yours?

Which do you prefer?

Which of your sisters is the tallest?

Whom did the President criticize?

Notes

In writing and formal speaking, you can also use whom as the object of verbs and prepositions. For example:

Whom did the president criticize?
Whom is the principal talking to?

To **whom** is the principal talking?

but you cannot use **whom** as the subject of a verb. So you cannot say:

X Whom came to the party last night?

You have to say:

✓ Who came to the party last night?

Who can be used as the subject or the object of a verb. For example:

Who broke the window? (as the subject) **Who** are you inviting to your party?
(as the object)

Who can be used as the object of a preposition. For example:

Who is Mom talking to?

You can also use whom as the object of a preposition. For example:

Whom is Mom talking to?

If you put the preposition before the interrogative pronoun, you must use whom:

To **whom** is Mom talking?

Inedefinite Pronouns

An **indefinite pronoun** does not refer directly to any other word. Most indefinite pronouns express he idea of quantity.

Everybody is welcome at the meeting.

Many prefer their coffee with sugar.

Does anybody care for a cheese sandwich?

Few choose to live in the grid desert.

Pronouns: Indefinite Pronouns

Indefinite Pronouns

all	each	most	other
another	either	neither	several
any	everybody	nobody	some
anybody	everyone	none	somebody
anyone	few	no one	someone
both	many	one	such

The pronoun **they** is considered an indefinite pronoun when it makes an indefinite reference.

They produce a lot of coal in your state. Why don't **they** repair the bad roads?

Exercise 1

Read the following passage. Write the missing **subject** and **object pronouns** in the blank spaces.

My name is Charlie.	have two brothers.	are both older than
Sometimes t	hey take me to the park and	play football
together. I like playing footba	ll with because the	ey are very good. We are
going to the park today. Wou	ld you like to come with	? can
all play together. Afterwards,	can come to my h	ouse if want
to. I think will	like my dad. He is very funny and	makes great
pizzas. Do lik	e pizza?	

Some of the **reflexive pronouns** in the following sentences are used correctly, but some are not. Put a checkmark \checkmark in the box if the reflexive pronoun is correct. Put an x \checkmark in the box if it is not correct. Then write the correct reflexive pronoun in the blank space.

I.	Sometimes I wash the dishes all by himself
2.	Dad had an accident. He cut herself with a knife.
3.	Sally washes the car by herself
4.	Do you think the doctor can cure itself when he is ill?
5.	The cat stays clean by licking itself
6.	Anna and May made the dinner all by herself
7.	Mom lets me walk to school by myself
8.	Can you dress themselves, boys and girls?
9.	David can swim all by himself now.
10.	This light is automatic. It switches itself on at night.
E	xercise 3
Write	a short sentence using each of the interrogative pronouns below.
Write	
Write Exam	a short sentence using each of the interrogative pronouns below.
Write	a short sentence using each of the interrogative pronouns below.
Write Exam	e a short sentence using each of the interrogative pronouns below. Apple: Who Who is this man?
Write Exam Who	e a short sentence using each of the interrogative pronouns below. Sple: WhoWho is this man?
Write Exam Who	e a short sentence using each of the interrogative pronouns below. Sple: WhoWho is this man?
Write Exam Who	e a short sentence using each of the interrogative pronouns below. Sple: Who Who is this man?
Write Exam Who Whos	e a short sentence using each of the interrogative pronouns below. Sple: Who Who is this man?
Write Exam Who Whos	e a short sentence using each of the interrogative pronouns below. Seple: Who Who is this man?

Read the following passage.	Write the missing	demonstrative	pronouns in	n the b	əlank
spaces.					

Henry and I went for a walk on the beach. "What's	over there?" I asked. "It
looks like broken glass," said Henry. He gave me a bag. "Put it in $_$," he said.
put the broken glass into the bag. "We'd better put	in the trash," I said. He
took the bag from me. "You have to hold it like," sa	id Henry, "so that you
don't cut your hand."	

Exercise 5

Write the missing possessive pronouns in the blank spaces to complete the sentences.

1	1 -6	4h:	eat first so	.:_/_		
١.	i cnose	this s	eat iirst sc) IL S .	•	

- 2. Can we borrow your coloring pens? We've lost ______.
- 3. We live in the city and they live in the countryside. Our house is smaller than

•

- 4. John, is this pencil _____?
- 5. Sally is looking for her gloves. Are these gloves _____?
- 6. Can Julie use your bike? ______ is broken.
- 7. Tom got the books mixed up. He thought mine was _____ and his was

_____.

Exercise 6

Circle at least one indefinite pronoun in each sentence.

- 1. One never knows who might be listening.
- 2. Many are called but few are chosen.
- 3. I finished my cookie and asked for another.
- 4. Both were punished for the crime they commited.
- 5. Several applied for the job, but no one was hired.

3 Adjectives

Adjectives describe nouns and pronouns. They give you more information about people, places, and things.

Kinds of Adjectives

Some adjectives tell about the size of people or things.

a **big** house a **long** bridge **tiny** feet

a **large** army a **high** mountain **big** hands

a **huge** ship a **short** man a **short** skirt

a **tall** building a **thin** boy long trousers

Some adjectives tell about the color of things.

a **red** carpet a **gray** suit a **brown** bear

a **white** swan an **orange** balloon **green** peppers

a **blue** uniform a **yellow** ribbon **black** shoes

Some adjectives tell what people or things are like by describing their quality.

a **beautiful** woman a **young** soldier a **flat** surface

a **handsome** boy an **old** uncle a **hot** drink

a **poor** family a **kind** lady a **cold** winter

a **rich** couple a **familiar** voice a **sunny** day

a **strange** place a **deep** pool **cool** weather

Some adjectives tell **what things are made of.** They refer to substances.

a **plastic** folder a **stone** wall a **clay** pot

a **paper** bag a **metal** box a **glass** door

a **cotton** shirt a **silk** dress a **concrete** road

a **jade** ring a **wooden** spoon a **porcelain** vase

Some adjectives are made from proper nouns of **place**. These adjectives are called **adjectives of origin**.

a **Mexican** hat a **British** police officer

the French flag a Filipino dress

an American custom Washington apples

a **Japanese** lady a **Spanish** dance

an **Indian** temple an **Italian** car

The Order of Adjectives

Sometimes several adjectives are used to describe a single noun or pronoun. When you use two or more adjectives, the usual order is: size, quality, color, origin, substance. For example:

a **small green plastic** box size color substance

a **stylish red Italian** car quality color origin

Here are more examples.

a large Indian temple a tall white stone building a colorful cotton shirt a long Chinese silk robe

delicious Spanish foodan old graceful Japanese ladycrunchy Australian applesa short handsome English man

Adjectives of quality sometimes **come before** adjectives of size. For example:

beautiful long hair elegant short hair

But adjectives of size always come before adjectives of color. For example:

beautiful long black hair elegant short red hair

If you use any adjective of substance, it **comes after** the color adjective. For example:

a beautiful long black silk dress

Read the following passage and underline the adjectives. Write S above adjectives of size, C above adjectives of color, Q above adjectives of quality and O above adjectives of origin.

Sydney is a large Australian city with busy streets and expensive shops. In summer, it's a very hot place. People wear cool clothes and drink cool drinks. There are beautiful sandy beaches where people can rest and look up at the wide blue sky. There are big parks for tourists to visit. Japanese tourists like to sit and watch other people. British tourists take photographs of the strange plants and colorful birds.

Exercise 2

The following passage contains a lot of adjectives. Some of the adjectives appear in the wrong order. First underline the wrongly ordered adjectives. Then write them in their correct order on the lines below the passage.

My friend Jeremy is a handsome tall boy. He always wears a white long T-shirt and a big red
cap. He carries a blue huge canvas bag to school. His favorite food is red crunchy apples
and he always has one in his bag. Our teacher is an English kind tall man called Mr. Clark.
He wears a blue smart suit and glasses with black plastic thick frames.

Adjective Endings

Adjectives have many different endings.

Some adjectives end in -ful. These adjectives describe noun or pronouns that are full of something or have a lot of something.

a **beautiful** face

a **painful** injury

a careful student

a **cheerful** baby

a joyful smile

a **helpful** teacher

a **powerful** machine

a **wonderful** time

playful children

a **skillful** player

a **useful** book

colorful clothes

Some adjectives end in -ous.

a famous writer

a courageous soldier

a mountainous area

an adventurous explorer

a dangerous job

a **poisonous** snake

a **humorous** film

a generous gift

mischievous children

marvelous results

Some adjectives end in -y.

a **messy** room

a **noisy** car

dirty hands

a **sleepy** dog

a **cloudy** sky

thirsty children

a **muddy** path

a **sunny** day

stormy weather

an **easy** test

a lazy worker

juicy fruit

Some adjectives end in **-less**. These adjectives describe a person or thing that **does not have something**.

a **cloudless** sky

a **meaningless** word

a **sleeveless** dress

a **fearless** fighter

a **careless** driver

homeless people

a **joyless** song

seedless grapes

a **useless** tool

harmless animals

Adjectives: Adjective Endings

Some adjectives end in -al.

a **national** flag **personal** possessions

musical instruments a traditional costume

electrical goods magical powers

a **coastal** town **medical** equipment

Here are some adjectives that end in -ic, -ish, -ible, -able, -ive and -ly.

a **fantastic** singer a **terrible** mess

an **energetic** dog a **sensible** answer

basic grammar **horrible** smells

enthusiastic shouting **visible** footprints

a **selfish** act a **likeable** child

foolish behavior comfortable clothes

stylish clothes **valuable** advice

childish talk **suitable** colors

an **imaginative** story

expensive jewelery

talkative children

a **creative** artist

friendly teachers

a **lovely** dress

a lively cat

an **elderly** man

Many adjectives end in -ing.

loving parents an interesting book

a caring nurse a disappointing result

a **flashing** light an **outstanding** swimmer

a **smiling** face an **exciting** ride

a **boring** story **chattering** monkeys

a **gleaming** car **shocking** news

Notes

Words like **smiling**, **caring** and **flashing** are **present participles** of verbs. They are formed by **adding ing to the verbs**. Many present participles can also be used as adjectives.

Many of adjectives end in ed.

a closed door	satisfied customers
boiled eggs	worried passengers
wasted time	escaped prisoners
a painted wall	excited students
reduced prices	invited guests

Notes

Words like closed, wasted and escaped are past participles of verbs. Many past participles can also be used as adjectives.

Describing What Something Is Made Of

Some nouns can be used like adjectives. For example, if you have a chair that is made of plastic, you can use the noun **plastic** as an adjective and say that the chair is a **plastic chair**. If you have a watch that is made of **gold**, you can say it is a **gold watch**.

But the nouns **wood** and **wool** can't be used like this. To make adjectives of these nouns you have to add **en**.

noun	adjective	example
wood	wood en	a wooden door
wool	wool en	a woolen jumper

Describing What Something Is Like

There's another way to make adjectives from nouns. Suppose you want to say that something is **like** a certain material, although not made of it. To make these adjectives, add **-en** to some nouns and **-y** to other nouns.

noun	adjective	example
gold	gold en	a golden sunrise (= bright yellow like gold)
silk	silk y or silk en	silky skin (= as soft as silk)
lead	lead en	a leaden sky (= dark gray like the color of lead)

The following sentences contain adjectives made by adding endings to nouns. Write the noun that each adjective comes from on the line after each sentence. The first one has been done for you. Remember that some nouns must be changed slightly before the ending is added.

1.	She's always making careless mistakes.	care
2.	It was a very painful injury.	
3.	Witches and wizards have magical powers.	
4.	These oranges are very juicy .	
5.	Dogs are usually more energetic than cats.	
6.	Our neighbors are not very friendly .	
7.	She keeps her toys in a large wooden box.	
8.	Take off your muddy shoes before you come in.	
9.	May I borrow your pencil sharpener? Mine is useless .	
0.	What a beautiful dress!	

Exercise 4

Fill in the blank spaces with adjectives made from the verbs in parentheses. Remember that both present participles and past participles can be used as adjectives. Choose the adjective that suits the sentence best. The first one has been done for you.

1.	It wasn't a very interesting	(interest) movie.
2.	We could hear the	(excite) fans screaming.
3.	I hope the pupils don't think that my cla	asses are(bore).
4.	My dad had a very	(worry) look on his face.
5.	Have the police found the	(steal) car yet?
6.	The supermarket sells lots of	(freeze) food.
7.	The players on the	(win) team don't look tired at all.
8.	Some of the old houses had	(break) windows.

The Comparison of Adjectives

The Comparative Form

To compare two people or things, use the comparative form of an adjective. The comparative form is usually made by adding er to the adjective.

adjective	comparative form
dark	dark er
light	light er
high	high er
low	low er
old	old er
young	young er
rich	rich er
poor	poor er
tall	tall er
small	small er
soft	soft er

adjective	comparative form
hard	hard er
warm	warm er
cold	cold er
fast	fast er
slow	slow er
Not	e 5



The word **than** is often used to compare two things or people. For example, you say:

Mr. Lee is taller than Philip.

A car is faster than a bike.

The Superlative Form

When you compare three or more people or things, use the superlative form of an adjective. The superlative form is usually made by adding est to the adjective.

adjective	superlative form
dark	dark est
light	light est
high	high est
low	lowest
old	old est
young	young est
rich	rich est
poor	poor est
tall	tall est
small	small est
soft	soft est
hard	hard est

adjective	superlati		
warm	warm est		
cold	cold est		
fast	fast est		
slow	slowest		



The word **the** is often used before the superlative form. For example:

A bee is a small insect. A ladybird is smaller, but an ant is the smallest.

ve form

Adjectives: The Comparison of Adjectives

If the adjective ends in \mathbf{e} , add \mathbf{r} to form the comparative and \mathbf{st} to form the superlative.

adjective	comparative	superlative	
nice	nice r	nice st	
close	close r	close st	
large	large r	large st	
rude	rude r	rude st	
safe	safe r	safe st	
wide	wide r	wide st	

Suppose the adjective is a short word that ends in a consonant and has a single vowel in the middle. Just **double the consonant** and add **er** to make the comparative and **est** to make the superlative.

adjective	comparative	superlative
sad	sad der	sad dest
wet	wet ter	wet test
slim	slim mer	slim mest
thin	thin ner	thin nest
big	big ger	big gest

Suppose the adjective has two syllables and ends in y. Just change the y to i and add er to make the comparative and add est to make the superlative.

adjective	comparative	superlative	adjective	comparative	superlative
easy	eas ier	eas iest	heavy	heav ier	heav iest
funny	funn ier	funn iest	lovely	lovel ier	loveliest
dirty	dirt ier	dirt iest	pretty	prett ier	prett iest
noisy	nois ier	nois iest	tidy	tid ier	tid iest
happy	happ ier	happ iest	friendly	friendl ier	friendl iest
naughty	naught ier	naught iest	tiny	tin ier	tin iest

Use **more** and **most** to compare most other two-syllable adjectives. You will also use **more** and **most** with all adjectives that have *more* than two syllables.

adjective	comparative	superlative
famous	more famous	most famous
precious	more precious	most precious
handsome	more handsome	most handsome
exciting	more exciting	most exciting
beautiful	more beautiful	most beautiful
expensive	more expensive	most expensive
comfortable	more comfortable	most comfortable
delicious	more delicious	most delicious
interesting	more interesting	most interesting
difficult	more difficult	most difficult

Irregular Comparative and Superlative Forms

A few adjectives don't form their comparative and superlative forms in any of the usual ways. The comparative and superlative forms of these adjectives are different words, called irregular forms.

comparative	superlative
better	best
worse	worst
less	least
more	most
farther <i>or</i> further	farthest or furthest
	better worse less more

For example:

My painting is **good**, Melanie's painting is **better**, but Andrew's painting is the **best**.

Adjective Phrases

Phrases can be used like single adjectives to describe nouns and pronouns. Phrases that are used in this way are called **adjective phrases**.

Most adjective phrases come **after the word** they describe. Look at these examples. The adjective phrases are in bold and the nouns they describe are in color.

Who is the girl with long hair?

My friend lives in the house across the street.

Mrs. Morris is tall and slim.

This is the road to Toledo.

The lady in the bookshop is a friend of mine.

Some adjective phrases come **before the word** they describe. The words in these phrases are often joined with hyphens.

a long-legged bird

a **well-dressed** lady

a **fun-loving** teenager

user-friendly equipment

an eight-year-old child

a ten-cent coin

a **twenty-story** building

a **large-sized** shirt

Exercise 5

Read the following passage. Write the correct **comparative** and **superlative forms** of the adjectives in parentheses in the blank spaces. The first one has been done for you.

Paul likes playing football. He	e's a very good player, b	out his friend Sally is a _	better	
(good) player. She's the		(good) player in the whole school. She is		
(fast) a	nd	(strong) than all the bo	ys, even the	
boys who are	(old) and	(big) than	her. That's why	
Paul likes her. Paul thinks all ç	games are exciting, but	football is the		
(exciting) game and it's	(noisy) than all the other game	es he plays with	
his friends. When the grass is	wet, everyone gets dir	ty when they play footba	ll. But Sally gets	
(dirty) a	nd	(wet) than everyone els	se.	

Complete the following sentences. Write an **adjective phrase** that includes the preposition in parentheses. The first one has been done for you.

1.	Is this the train <u>to Tokyo</u>	(to)?
2.	They live in a big house	(near).
3.	Emilly's desk is	(oppposite).
4.	The bucket has a hole	(in).
5.	Who is the man	(with)?

Exercise 4

Complete the following sentences. Write an **adjective phrase**, using the adjective in parentheses and another adjective linked with **and** or **but**. The first one has been done for you.

1.	My dog is small and brown	(small)
2.	His sister's hair is	(black)
3.	Our teacher is	(oppposite)
4.	Tomorrow's weather will be	(sunny).
5.	The museum was	(quiet).

4 Determiners

Determiners, or noun signals, are special adjectives used before nouns.

There are different kinds of determiners.

The Articles

The words **a**, **an** and **the** are called the **articles**.

The words **a** and **an** are **indefinite articles**. They are used with singular nouns. Use **a** before nouns that begin with a **consonant**. Use **an** before nouns that begin with a **vowel**.

John is reading a book.

Would you like a peach?

Is that a dog or a fox?

You'll need a ruler and a pencil.

Is there also an entrance at the back of the building?

Have you ever seen an elephant?

I always take **an apple** to school.

Do you have an umbrella that I can borrow?

Would you like to live on an island?



museum

peach

lady

Notes

Some vowels have a consonant sound as well as vowel sound. Use the article a with nouns that begin with these vowels:

Is there **a university** in your town?

Does every child in the school wear **a uniform**?

We are taking a European vacation this summer.

Some words begin with a silent h. Use an with nouns that begin with a silent h:

We've been waiting here for an hour.

Meeting the president was **an honor** for all of us.

The word **the** is called the **definite article**. Use **the** before a noun when you are talking to someone who already knows which person or thing you mean.

Dad is sitting in the garden.

Who made the mess on the carpet?

Turn the television off now.

I'll wait for you in the car.

The boys are upstairs and the girls are outside in the street.

Using Nouns without Articles

When you are talking about something in general, not a particular thing, use a noun without an article. You can also use plural nouns without an article.

Frogs are my favorite animals.

Children like playing games.

Babies cry a lot.

Glasses are things that you wear to correct your eyesight.

Birds are animals that can fly.

People enjoy watching television.

Nouns that don't show quantity are normally used without **a** or **an**. The article **the**, however, may be used with nouns that don't show quantity.

I like sunshine.

I sometimes have **fruit** for breakfast.

You've got **dirt** on your face.

A clock measures time.

Put **sugar** in your tea to make it sweet.

I need **time** to think of a new plan.

Would you pass me the salt, please.

Can I borrow the paint when you've finished?



You often use the singular nouns school, home, work, church without an article:

We go to **school** by bus.

Dad has already left **home** for **work**.

They go to **church** on Sundays.

Demonstrative Determiners

The words **this**, **that**, **these** and **those** are also special pronouns called determiners. They are used to point out which thing or person you mean. They are called **demonstrative determiners**.

Use **this** and **these** to talk about things and people that are **near** you.

Use this with singular nouns.Use these with plural nounsWho lives in this house?These trousers are too short.This car belongs to my mom.I don't like these comics.Does this key fit the lock?These biscuits don't taste very good.This book is my favorite.I bought these apples for lunch.

Is there an adult with these children?

This cheese tastes funny.

Who gave you **this money**?

Use **that** and **those** to talk about things that are **farther away** from you.

Use that with singular nouns	Use those with plural nouns
This chair is mine and that chair is yours.	I gave my sandwiches to those boys.
That animal is making a funny	Those children go to a different school.
noise.	These shoes are mine and t hose
Would you pass me that book ,	shoes are yours.
please?	These apples look fresh but those
Who is that man talking to Dad?	apples look rotten.
How much is that dress ?	Those people are from Africa.

Quantifying Determiners

Words such as **many**, **much** and **several** tell about quantity without giving an exact number. They are called **quantifying determiners**.

Some quantifying determiners are used only with plural nouns. They are few, a few, fewer, many, several and both.

Few people have been to the moon. We went to Europe **many** years ago.

A few children are absent today. Several friends went with me.

I have **fewer** CDs than you. **Both** brothers have dark hair.

Some quantifying determiners can be used with plural nouns and nouns that show no exact number. They are all, half, some, enough, a lot of, lots of, more, most, other and plenty of.

All children seem to like chocolate.

We've eaten **all** the food in the refrigerator.

Half the balloons have burst already.

Jenny spends half her time watching television.

Some girls like to play football.

Can I have **some** water?

Do you have **enough** books to read?

I don't have **enough** material to make a dress.

A lot of people like burgers.

There's a lot of fruit in the bowl.

They went to a park with lots of animals in it.

You will gain weight if you eat lots of ice cream.

You've got **more** brothers than I have.

There's **more** space in my room than yours.

Most teachers enjoy teaching.

Most lemonade contains sugar.

He likes playing with other children.

They had never tasted **other** food.

Plenty of my friends have seen the Harry Potter movies.

Drink **plenty of** water every day.

Determiners: Quantifying Determiners

Some determiners can be used only with nouns of no exact number. They are little (meaning not much), a little (meaning some), much and less.

We have little time to play.

There's a little rice left.

Does the teacher give you much homework?

I've got less ice cream than you.

Some quantifying determiners can only be used with singular nouns. They are another, every and each.

I need **another** pencil.

He likes **every** child in the class.

Each house is painted a different color.

The quantifying determiners **either** and **neither** refer to **two people or things**.

I don't like either drink.

Neither sister has long hair.

Some quantifying determiners are used with singular, plural, or nouns of no exact quantity. They are any, no, no other and the other.

Any dog will bite if it's afraid.

Are there **any** good books in the library?

There wasn't any space in the cupboard.

No child likes getting hurt.

There were **no** pencils in the drawer.

We've done **no** work today.

There is **no other** way of solving the problem.

She has **no other** friends.

We have **no other** food in the refrigerator.

Do you like this picture or **the other** picture?

The other boys laughed at him.

I like the other music better.

Interrogative Determiners

The words **what**, **which** and **whose** are used before nouns to ask questions. **Interrogative determiners** appear just before nouns.

What time is it?

Which boy is your brother?

Whose pen is this?

Possessive Determiners

The words **my**, **your**, **his**, **her**, **its**, **our** and **their** are used before nouns to show ownership. They are called **possessive determiners**.

I gave my sandwich to John.

Is this **your** desk?

Alan crashed his bike into a wall.

Mrs. Park keeps her house very clean.

The dog was licking its paws.

There's a snake in our garden.

Notes

The possessive determiner **your** can be used when you are talking to one person or more than one person:

I'm very angry with you, John. **Your** behavior has been very bad today.

Jake and Josh, **your** dinner is ready.

Susan and Peter have invited me to **their** party.

This table will help you remember how to use possessive determiners.

•	ossessive eterminer	the state of the s	oossessive determiner
I (subject pronoun)	my	we (subject pronoun) us (object pronoun) you (subject/object pronou	our
me (object pronoun)	my		our
you (subject/object pronou	n)your		un) your
he (subject pronoun)	his	they (subject pronoun) them (object pronoun)	their
him (object pronoun)	his		their
she (subject pronoun) her (object pronoun) it (subject/object pronoun)	her her its		

Numbers

Numbers are determiners, too. Numbers are often used **before nouns** to tell you exactly how many people or things there are.

Our family has two dogs.

There are twelve months in the year.

We bought three pizzas.

My grandfather lived for a hundred years.

Using Determiners Together

You can use quantifying determiners with each other and with numbers.

Some people like winter but **many more** people prefer summer.

There's a little less space in this cupboard than in that one.

There are **five fewer** children in my class than in your class.

Use **of** between a quantifying determiner and another kind of determiner.

I don't like any of these drinks.

Some of my friends don't like country music.

Each of the boys answered the question correctly.

I've had enough of your bad behavior!

Five of these girls are taller than any of the boys.

The quantifying determiner **all** may be used with or without **of**. For example you can say:

We ate **all** of the food in the fridge. or We ate **all** the food in the fridge.

He spends **all of** his time playing or He spends **all** his time playing football.

She likes **all of** my friends. or She likes **all** my friends.

Read the following passage. Write the correct **article** in each blank space. If no article is needed, leave the space blank. The first one has been done for you.

John lives in	an ap	artment with his	s mom, dad	and sister Katy	
apartment has	three bedrooms	,	_ kitchen,	bath	room and
	living room. Joh	ın's mom works	in	office and h	is dad stays
at	home and lo	oks after	ap	artment. He spend	s much of
his time in	kitch	en, preparing m	neals. John a	nd Katy help their	dad with
	housework. Joh	n likes using		vacuum cleaner a	nd Katy likes
to sweep	floor. I	Dad gives John	and Katy mo	ney when they hel	p him. They
usually spend th	ne money on	COI	mputer gam	es!	
Put a D in the l	box after a dem	nonstrative det	erminer, a (kind of determine after a quantify ssive determiner	ing determiner
a number.	J	,	,		
Sally is my	friend. We play	together every	day. I us	ually go to her	house to play.
Her parent	s are very nice, l	but she has two	brother	s who sometimes	spoil our
games. Last we	ek, her brot	hers pulled my	hair. Sal	ly's mom was very	angry with
them. "Stop beh	naving in that	rough way!" s	she shouted.	I'm glad I don't ho	ave any
brothers.					

5 Verbs and Tenses

Most verbs describe actions, so they are called **action verbs**. Action verbs tell what people or things are doing. Here are some common action verbs.

drink	look	jump	swim	fall
eat	shout	walk	throw	climb
laugh	run	sit	catch	dance

Subject and Verb Agreement

When you use a verb, you have to say who or what is doing the action. This 'who or what' is the **subject** of the verb. The subject and the verb match each other. You say that the subject and the verb *agree* when they match each other.

Use a **singular verb** if the subject is a **singular noun**. For example, the subjects 'my dad' or 'our school', or any of the pronouns **he**, **she** or **it**, require a singular verb. Most singular verbs end in **s**. Look at the subjects and their verbs in these examples. The subjects are in bold and the verbs are in color.

He always drinks milk when he's hot.

She eats bananas for breakfast.

Mom walks to work every day.

My sister dances like a professional dancer.

The baby falls when she tries to walk.

Our cat climbs the trees in our garden.

This form of the verb is called the **third person singular**. You use it when the subject of the verb is not you or the person you are speaking to, but some other person—a third person—or a thing.

Here are some more **third person singular verbs** that end in **s**.

plays	sings	shines	rides	smiles
draws	paints	blows	thinks	stops
reads	rains	travels	talks	starts

The third person singular form of some verbs is made by adding **es** at the end. Some examples are verbs that end in **sh**, **ch**, **ss**, **x**, **zz** and **o**.

bru shes	wat ches	ki sses	fi xes
ru shes	rea ches	misses	mi xes
poli shes	tea ches	pa sses	bu zzes
cra shes	cat ches	pre sses	does
wa shes	tou ches	dre sses	g oes

Here are some sentences with verbs in their **third person singular form**. The subjects are in bold and the verbs are in color.

She always brushes her teeth at bedtime.

Dad polishes his shoes until they shine.

My brother watches television after school.

Kim catches the ball with one hand.

Dad mixes flour and water when he makes bread.

The bee buzzes around the flowers.

My friend Sanjay goes to the same school as I do.

How do you make the third person singular form of most verbs that end in **y**? Usually, you just change the **y** to an **i** and then add **es**.

carry – carr ies	hurry – hurr ies	copy – cop ies
cry – cr ies	fly – fl ies	marry – marr ies
study – stud ies	worry – worr ies	bully – bull ies

A cat carries its kitten with its mouth.

Mr. Chen hurries to work every morning.

The baby cries a lot at night.

This plane flies to the island every day.

Alice tries hard at school.

She copies all the questions in her notebook.

Some verbs that end in **y** have **a vowel before the y**. Just add an **s** at the end of these words to make the third person singular form.

buy – buy**s** say – say**s** pray – pray**s** pay – pay**s** annoy – annoy**s** stay – stay**s**

Mom buys bread at the supermarket.

Mr. Carter pays all his bills with a credit card.

My friend says he has a salt-water aquarium.

She annoys me with her silly jokes.

Anna stays with her aunt on weekends.

If the subject of a verb is a **plural noun**, such as "Mom and Dad" or "our teachers", use a **plural verb**. Do not add **s**, **es** or **ies** to plural verbs. Plural verbs are also used with the pronouns **I**, **we**, **you** and **they**.

Mom and Dad love us.

My sisters listen to music a lot.

The stars shine brightly on a clear night.

Some people drink tea.

I like juicy hamburgers.

We learn interesting things at school.

You all know the words to this song, children.

They always walk home from school together.

Suppose the subject of a noun refers to a **group of people**. Depending on the meaning of the sentence, you may use either a singular or a plural verb.

The audience was enjoying the play. The audience have all gone home.

The class has thirty students.
The class are handing in their papers.

The band is performing until midnight. **The band** were arguing among themselves.



Words that refer to groups of people or animals are called **collective nouns**. Here are some more examples:

crowd committee herd crew litter flock

Transitive and Intransitive Verbs

Some verbs have **an object**. The object of a verb is the person or thing that is affected by the **action** of the verb. Look at this sentence:



The **subject** of the verb is **Alice**. She is the person who does the action: **she eats**. The **object** of the verb is **a banana**. **A banana** is affected by the action of the verb. So in this sentence, the object of the verb 'eat' is 'a banana'. Verbs that have objects are called **transitive verbs**.

Here are some sentences with **transitive verbs**. The verbs are printed in bold and their objects are printed in color.

John likes apples .	Sam knows the answer to the question.
My sister cooks all our meals .	My brother rides his bike in the street.
Dad buys tea at the market.	Mom writes stories in her spare time.

Some verbs don't have an object. A verb that does not have an object is called an **intransitive verb**. Here are some sentences with **intransitive verbs**.

In China, lots of people walk to work.

The boys **play** in the yard after school.

Mr. Carter always drives very carefully.

Doris is a very successful businesswoman.

Michael and I both entered the race. He won but I lost.

Some verbs can be either transitive or intransitive. Notice that the transitive meaning and the intransitive meaning are sometimes different.

transitive verbs	intransitive verbs
The pilot flies the plane very well.	Eagles fly high in the sky.
The boys play football on weekends.	The boys play in the yard on weekends.
My mom runs her own company.	My mom runs in the park for fun.
We walk the dog every evening.	We walk on the beach every evening.

Read the following sentences. Underline the verb in each sentence.

- 1. We live in an apartment on the boulevard.
- 2. Some children learn very fast.
- 3. We go for swimming lessons on Sunday.
- 4. I like my new bike.
- 5. Babies sometimes sleep during the day.
- 6. My dad buys a newspaper every morning.
- 7. These dolls belong to Kathleen.
- 8. I often walk to school with my dad.
- 9. My sister plays the piano very well.
- 10. Sarah sometimes reads in bed at night.

Exercise 2

Fill in the blank spaces with the **third person singular form** of the verbs in parentheses.

		and ann a porcon or	g				
Example: Ali looks (look) sad today.							
1.	Sumiko	(speak) English very	well.				
2.	Mr. Kim	(come) to school on	his motorbike.				
3.	My neighbor's dog	(bark) ve	ery loudly.				
4.	My little brother alw	ays(bru	ush) his teeth properly.				
5.	Dad is so tall that hi	s head almost	(touch) the ceiling.				
6.	Our dog	(catch) the ball in i	ts teeth.				
7.	Mom	(mix) vinegar and oil t	o make salad dressing.				
8.	Sally	(try) not to disturb her	brother when he's reading.				
9.	Dad	(buy) his newspaper fro	om the store on the corner.				
10.	Her music	(annov) me when	I'm doina my homework.				

Underline the verbs in the following sentences. Then show whether the verb is transitive or intransitive by putting a checkmark (\checkmark) in the correct box. Remember that depending on the meaning, some verbs can be either transitive or intransitive. For each of the transitive verbs you have marked, write the object of the verb on the lines. The first one is done for you.

		intransitive verb	e transitive verb	object
1.	My brother and I often play chess.		1	chess
2.	Mom and Dad work in the garden on weekends.			
3.	The library closes at 5 P.M.			
4.	Mr. Ross drives his car very carefully.			
5.	The cat jumped over the wall.			
6.	My sister likes her new jeans.			
7.	Grandad walks the dog every evening.			
8.	Will you come with me to the shop?			
9.	The boys are skating in the park.			
10.	Dad is making sandwiches.			
11.	The children went to bed.			
	We buy our food at the supermarket.			
	Sally found a good hiding place.			
	They are learning to speak English.			
	Anna was reading an interesting book.			
	On weekends, I usually go to the beach with Dad			
	• •			
	The cat is sleeping under the tree.			
18.	They pushed the cart into the shed.			

The Simple Present Tense

Verbs have forms called **tenses** that tell you *when* the action happens. If the **action happens regularly**, **sometimes** or **never**, use the **simple present tense**.

We always wash our hands before meals.

Joe sometimes lends me his bike.

Dad jogs in the park every day.

We often **go** to the movies on Satrurday.

Mr. Ross takes a train to work.

The simple present tense is also used to state **facts**.

The sun rises every morning.

Penguins live in the Antarctica.

Dogs love playing in water.

The earth goes around the sun.

Australia is an island.

Use the simple present tense to tell the events of **a story that is happening now**.

I **arrive** at school. I **see** another girl crying. I **ask** her why she **is** sad. She **says** she **has**n't got any friends to play with. I **tell** her that she **can play** with me.

Use the simple present tense to talk about **things that will happen in the future**.

My little sister **starts** school tomorrow.

The new supermarket **opens** this Friday.

Next week I go on holiday to Japan.

We fly to London on Sunday.

The train **leaves** in five minutes.

My family **moves** to a new house next month.

am, is and are

The words **am**, **is** and **are** are the simple present forms of the verb **be**.

- Use am with the pronoun I.
- Use **is** with **singular nouns** like 'my dad' and 'the teacher', and with the pronouns **he**, **she** and **it**.
- Use **are** with **plural nouns** like 'my parents' and 'Jenny and Mary', and with the pronouns **we**, **you** and **they**.

I am twelve. The children are asleep.

I am in the garden. Computers are very expensive.

My mom is very tired today. My brother and I are upstairs.

The teacher is tall. We are in our bedrooms.

She is also pretty. **You are** my best friend.

Our dog is black. You and David are my best friends.

Here is a table to help you remember how to use is, am and are.

	singular	plural
first person	l am	we are
second person	you are	you are
third person	he is she is it is	they are they are they are

Notes

There are short ways of saying and writing **am**, **is** and **are** with pronouns. These short forms are called contractions.

You can use these contractions to replace **am**, **is** and **are** when they are used with **not**:

full form	short form	full form	short form
l am	l'm	I am not	l'm not
you are	you're	he is not	he isn't
he is	he's	she is not	she isn't
she is	she's	it is not	it isn't
it is	it's	we are not	we aren't
we are	we're	you are not	you aren't
they are	they're	they are not	they aren't

there is and there are

Use there with is and are to say what exists or what you can have. Use there is with singular nouns, and there are with plural nouns.

There is a tree in our garden.

There is a girl called Farah in my class.

There is fish for dinner.

There is nothing to do when it rains.

There's a cat sitting on the bench.

There's a boy in my class who can walk on his hands.

There are cows in the field.

There are some very big ships in the harbor today.



The contraction for there is is there's.

Exercise 4

Look at the pairs of subjects and verbs below. Then write a sentence using each subject with the **simple present** form of the verb. Remember that you can also use the simple present tense to talk about the future.

Example: Dad goes to work on his bike.

	subject	verb
1.	Dad	go
2.	My brother	ride
3.	The dog	watch
4.	The bus	leave
5.	Tom and Sam	buy
6.	We	eat
7.	Aunt Grace	come
8.	Our neighbor	like
9.	The boys	start
10.	My family	travel

the park.

Comi	nlete	the	foll	owina	sentences	hv	writing	am	is or	are	in	the	blank	spaces
CUIIII		LIIC .		UVVIIIG	36116611663	$\boldsymbol{\omega}$	WILLIAM	uiii	, is ci	ui c	,,,	LIIC	DIGIIN	Spuces.

1.	The weather beautiful today.
2.	All the children on the playground.
3.	Boys! You always late for class.
4.	you on the basketball team, too?
5.	Nobody in my class interested in football.
6.	this computer more expensive than that one?
7.	Sally my best friend.
8.	Mom and Dad downstairs watching television.
9.	Paul and Henry in the computer room.
10.	The Eiffel Tower the tallest monument in Paris.
Reac	the following passage. Fill in there's, there are, there isn't or there aren't in the
I like	playing in our park because some great things to play on.
	a big chute to slide on and a huge sandbox to play in.
also	ome swings. Dogs are not allowed in the park so no dogs to bother us.
	also a lot of space for us to run around. It sometimes gets hot because
	many trees to give shade, but a fountain where we can drink
wate	. It's the best place in the town for children another place as good as

Rewrite the following sentences using contractions. The first one has already been done to help you.

1.	It is another sunny day today.
	It's another sunny day today.
2.	This is my sister. She is five.
3.	I am not very interested in sports.
4.	She is not my best friend. You are my best friend.
5.	Cats are not as noisy as dogs.
6.	We are busy doing our homework.
7.	She is busy cleaning the car in the garage.
8.	Our teacher is not very tall.
9.	My parents are not home from work yet.
10.	My friend is not very good at math.

The Present Progressive Tense

The present progressive tense is used to talk about **things that are continuing to happen**.

Make the present progressive tense by using **am**, **is** or **are** with a verb that ends in **ing**.

I am learning how to swim.

I am eating my lunch.

I am watching television.

She **is reading** a book.

Dad **is baking** a cake.

My sister is listening to music.

Uncle David is cleaning his car.

The dog is barking in the garden.

We are singing our favorite song.

My brother and I are playing a computer game.

The teachers are showing us a film.

They **are bringing** a television set into the classroom.

The present progressive tense is also used to talk about **things that are** planned for the future.

I am going to the library tomorrow.

My sister is giving me her bike when she gets her new one.

We can't go to the movies tomorrow because my mom is working.

We are having a barbecue on Sunday.

All my friends **are coming** to my party next week.

We're taking my cousin to the zoo later today.

Notes

The **ing** form of a verb is called the **present participle**. You use the **present participle** with **am**, **is** or **are** to make the present progressive tense.

is + listening (present participle)

are + playing

(present participle)

Fill in the blank spaces with the present progressive tense of the verbs in parentheses. Try to use contractions such as **I'm**, **she's** and **they're** where you can.

١.	We	_ (go) to the zoo tomorrow.
2.	He	(fix) my bike in the garage.
3.	1(help) Mom in the kitchen.
4.	My sister and I	(watch) television in our bedroom.
5.	The train	(leave) in ten minutes.
6.	They	(come) with us to the museum.
7.	We	_ (paint) some pictures for Aunt Susan.
8.	The boys and girls	(dance) in the hall.
9.	The cat	(chase) some birds.
10.	My brother	(tickle) me.
	Exercise 9	
	•	es with either 1) the simple present form of the verb,
	nplete the following sentence) the present progressive fo	
or 2	the present progressive fo	
or 2) the present progressive for The teacher always	orm of the verb.
1. 2.) the present progressive for The teacher always	(give) us interesting project work. (blow) very strongly today.
1. 2. 3.	The teacher always	(give) us interesting project work. (blow) very strongly today.
1. 2. 3. 4.	The teacher always The wind I(Be quiet! We	(give) us interesting project work. (blow) very strongly today. (ike) chocolate ice cream.
1. 2. 3. 4. 5.	The teacher always The wind I(Be quiet! We	(give) us interesting project work. (blow) very strongly today. (ike) chocolate ice cream. (try) to listen to the radio. (begin) to rain.
1. 2. 3. 4. 5. 6.	The teacher always The wind I (Be quiet! We Let's go inside now. It Penguins	(give) us interesting project work. (blow) very strongly today. (ike) chocolate ice cream. (try) to listen to the radio. (begin) to rain.
1. 2. 3. 4. 5. 6. 7.	The teacher always The wind I (Be quiet! We (Let's go inside now. It (Penguins (Dad never (Let's to be presented to be present	(give) us interesting project work. (blow) very strongly today. like) chocolate ice cream. (try) to listen to the radio. (begin) to rain.
1. 2. 3. 4. 5. 6. 7. 8.	The teacher always The wind I (Be quiet! We Let's go inside now. It Penguins Dad never The children	(give) us interesting project work. (blow) very strongly today. (ike) chocolate ice cream. (try) to listen to the radio. (begin) to rain. (eat) fish. (let) us play in the street when it's dark.

The Simple Past Tense

Use the simple past tense to talk about **things that happened in the past**. The simple past tense is usually made by adding **ed** to the verb.

I opened the door and **looked** inside.

The plane landed ten minutes ago.

My cousin visited us last summer.

We walked to school yesterday.

She laughed when I told her the joke.



If a verb ends in **e**, just add **d** to make the simple past tense.

Who **closed** all the windows?

We lived in that house when I was a baby.

She **smiled** when she saw me.

We raced each other on our bikes.



If a verb ends in **y**, change the **y** to **i** before adding **ed**.

I carried my mom's shopping bag.

My brother cried when he fell off his bike.

We hurried to the station to catch the train.

Dad **tried** to help me with my homework.



With some **short verbs** that end in a consonant, you must double the consonant before adding **ed**.

I climbed over the fence and **ripped** my shirt.

The stranger **grabbed** my arm.

The dog wagged its tail when it saw the biscuits.

He **slammed** the door and walked off angrily.



was and were

The words was and were are the simple past forms of the verb be.

- Was is the simple past form of am and is. Use was with singular nouns like 'my dad' and 'the teacher', and with the pronouns he, she and it.
- Were is the simple past form of are. Use were with plural nouns like 'my parents' and 'Jenny and Mary', and with the pronouns we, you and they.

Ten years ago, I was only a baby.

When I was younger, I played with teddy bears.

My friend was ill yesterday.

Mom was angry when she saw the broken vase.

It was very wet on Monday.

It was six o'clock when we got home.

We were away on vacation last month.

John and I were in the garden.

You were nasty to me!

You and Sally were not at school yesterday.

Dinosaurs were prehistoric animals.

Those were my best jeans.

Here is a table to help you remember how to use **was** and **were**.

	singular	plural
first person second person third person	I was you were he was she was it was	we were you were they were they were they were



You may use these contractions when you are combining was and were with not.

full form	short form
l was not	l wasn't
he was not	he wasn't
she was not	she wasn't
it was not	it wasn't
we were not	we weren't
you were not	you weren't
they were not	they weren't

Irregular Verbs

Many common verbs have unusual present and past tense forms. These are called **irregular verbs**.

Remember that the simple past tense of most verbs is made by adding **ed** at the end: **look** becomes **looked**. Notice that the simple past tense of these common **irregular verbs** is quite different.

irregular verb	simple past tense	irregular verb	simple past tense
break	broke	keep	kept
bring	brought	kneel	knelt
buy	bought	know	knew
catch	caught	leave	left
come	came	lose	lost
do	did	meet	met
fall	fell	ring	rang
feed	fed	run	ran
feel	felt	see	saw
fly	flew	sell	sold
get	got	sleep	slept
go	went	speak	spoke
have	had	write	wrote

The simple past tense of other irregular verbs does not change at all.

verb	simple past tense	example
cost	cost	I bought a new CD. It cost twenty dollars.
cut	cut	My brother cut his finger this morning.
hit	hit	She hit the ball into a neighbor's garden.
hurt	hurt	I hurt my leg when I jumped off the wall.
let	let	Mom opened the door and let us in.
put	put	The tea tasted horrible because I put too much sugar in it.
read	read	Dad read us a story last night.

Write each past tense verb below under the correct heading.

laughed	lived	smiled	landed
cried	pinned	hurried	played
hopped	tried	grabbed	raced

verb + <i>ed</i>	verb + d	double the last letter + ed	change y to i and add ed

Exercise 11

Complete the sentences with the simple past tense of the verbs in parentheses.

- 1. The boys _____ (whisper) secrets to each other.
- 2. Uncle Ben _____ (hurry) to catch his bus.
- 3. We _____ (return) our books to the library.
- 4. She ______(kiss) the frog and it _____(change) into a prince.
- 5. Someone _____(tap) me on the shoulder.
- 6. The baby _____ (cry) when we took her toy away.
- 7. John _____(pin) the badge onto his jacket.
- 8. Two doctors ______(rush) into the room.
- 9. This is the house that we _____ (live) in when I was younger.
- 10. Grandad _____ (lower) himself into the chair.

Write was or were in the blank spaces in the following passage.

lt	a beautiful summer's day and the	ren't a cloud in the sky.		
Mom, Dad and	I I all in the garden. [Oad in the vegetable		
garden planting some seeds and Mom and I busy with other jobs. The				
sun	hot and soon I f	eeling very tired. Mom and Dad		
n't tired at all. They went on working for a long time. I				
glad when it	d when it time to go inside and have a drink.			

Exercise 13

Draw a circle around the correct past tense verb in each sentence below.

- 1. I (losed / lost) my watch in the park.
- 2. David (hurt / hurted) his knee when he (falled / fell).
- 3. I kicked the ball hard and it (breaked / broke) a window.
- 4. My new shoes (cost / costed) a lot of money.
- 5. $I(\mathbf{getted} / \mathbf{got})$ this book from the library.
- 6. We had a garage where we (keeped / kept) our car.
- 7. Ali (shew / showed) me the cut on his knee.
- 8. The glass (falled / fell) off the table and (breaked / broke).
- 9. We (selled / sold) our old car and (buyed / bought) a new one.
- 10. The bell (ringed / rang) and we all (goed / went) into school.
- 11. The dog (catched / caught) the ball in its mouth.
- 12. The man (kneeled / knelt) down to talk to the little boy.
- 13. I (meeted / met) my friend in the park.
- 14. Our cat (runned / ran) onto the road in front of a car.
- 15. Jane (writed / wrote) a letter to her best friend.

The Past Progressive Tense

Use the past progressive tense to talk about **things that were happening** in the past and had not stopped happening. They were continuing.

To make the past progressive tense, use was or were and a verb that ends in inq.

I was watching television.

Ben was finishing his homework.

She was putting her books into her schoolbag.

Jenny and I were tidying the classroom.

We were all dancing at the party.

You weren't listening to the teacher.

Some boys were looking out of the window.

Notes

The **ing** form of a verb is called the **present participle**. You use the present participles with **was** or **were** to make the past progressive tense:

You can also use the past progressive tense to say **what was happening when something else happened**.

Sam was doing his math homework when the phone rang.

Dad was cooking our dinner when I got home.

When I saw Joe, he **was looking** for his dog.

We were all enjoying the movie when the power went out.

What were they doing when the bell rang?

Exercise 14

Complete the sentences with the past progressive tense of the verbs in parentheses.

1.	At the block party lots of people	(dance) in the street.
2.	1(sit) in my bedroom reading a book.
3.	Someone	(make) a very loud noise in the street.
4.	Why you al	I(laugh) when I came in?
5.	Mike and John	(wash) their paintbrushes.
6.	Sally	(practice) the piano.
7.	I ran so fast that my heart	(beat) really hard.
8.	Our neighbors	(have) a barbecue.

have, has and had

- The verb have is used to say what people own or possess.
 - Use have with the pronouns I, we, you and they, and with plural nouns such as 'my parents' and 'Tom and Susan'.
 - Use has with the pronouns he, she and it, and with singular nouns such as 'my dad' and 'the teacher'.

have two brothers and one sister.

Monkeys have long tails.

My sister and I have a swing in our garden.

John has a big brother.

Sally has a pretty face.

An elephant has a long trunk. It also has big ears.

His brother has dark hair.

Our apartment has big windows.



The words have and has are the simple present forms of the verb have.

Use **have** to talk about **things that people do or get**.

I can't play football because I have a broken leg.

We have art lessons on Mondays.

You have a stain on your shirt.

They have the desks nearest the teacher.

Peter has a sore knee.

You also use **have** to talk about **things that people eat**.

We usually have lunch at school.

Mom and Dad sometimes have their breakfast in bed.

Jenny often **has** sandwiches for lunch.

She sometimes has cola to drink.

Here is a table to help you remember how to use **have** and **has**.

	singular	plural
first person	I have	we have
second person	you have	you have
third person	he has	they have
	she has	they have
	it has	they have

The simple past tense form of have and has is had.

I had a big toy car when I was small.

It was sunny so we had lunch in the garden.

They had a wonderful holiday in Europe.

Sally and I had chicken for dinner.

The boys had a fight in the playground.

Dad had a sore back yesterday.

She had long hair when I saw her a year ago.

Our cat had three kittens last week.

Use **had** when you're talking about **wishes**.

I wish I had a new bike.

Kathleen **wishes** she **had** a big sister.

Dad wishes he had a bigger garage.

The boys wish they had more space to play football in.

You can make the negative with **didn't have**.

I wish I didn't have so much homework.

Jack wishes he didn't have a broken leg.

Dad wishes he didn't have to work on weekends.

Do you wish you didn't have English classes today?

The Present Perfect Tense

The present perfect tense shows action in the indefinite past. The present perfect tense is also used to show action begun in the past and continuing into the present.

To make the present perfect tense, use **have** or **has** and a verb that ends in **ed**.

We **have lived** in this house for five years. (= and we still live there)

Your plane **has** already **landed**. (= and it's still on the ground)

She **has dirtied** her new shoes. (= she made them dirty and they're still dirty)

The teacher **has pinned** a notice on the board. (= and the notice is still there)

You don't need your key. I'**ve** already **opened** the door. (= and it's still open)



The **ed** form of a verb is called the **past participle** when it is used with **has** or **have** to make the present perfect tense:

has + opened (past participle)

Irregular Past Participles

Remember that irregular verbs don't have a simple past form that ends in -ed.

Irregular verbs also have unusual past participles that don't end in -ed. The past participle of some verbs is the same as the simple past tense.

irregular verb	simple past tense	past participle
fight	fought	fought
have	had	had
lose	lost	lost
teach	taught	taught
win	won	won

Here are more examples of irregular past participles.

irregular verb	simple past tense	past participle	example
keep	kept	kept	I have kept the letter you sent me.
catch	caught	caught	The police have caught the thieves.
bring	brought	brought	Maggie has brought her favorite CD to school.
make	made	made	The children have made a birthday card for their mom.
sell buy	sold bought	sold bought	They've sold their car and now they have bought motorcycles.

Some common **irregular verbs** have a past participle that is **different** from the simple past tense.

irregular verb	simple past form	past participle	example
be	was	been	Anna has been my best friend for years.
break	broke	broken	I'm sorry, I' ve broken your pencil.
do	did	done	Jack has already done his homework.
draw	drew	drawn	We' ve drawn a picture for you, Mom.
drink	drank	drunk	Have you drunk all your orange juice?
eat	ate	eaten	Someone has eaten all the chocolates.
fall	fell	fallen	One of the pictures has fallen off the wall.
go	went	gone	I'm sorry, but your train has already gone .
know	knew	known	l' ve known Michael for two years.
see	saw	seen	Kathleen has already seen that movie.
speak	spoke	spoken	Miss Hill has spoken to the principal about the problem.

Some **irregular verbs** have a past participle that **does not change** at all.

irregular verb	past participle	example
cut	cut	I've cut my finger and it's bleeding badly.
hit	hit	The children next door have hit their ball into the busy street.
cost	cost	This vacation has cost us hundreds of dollars already.
read	read	Dad hasn't read my school report yet.
hurt	hurt	Can Anna sit down? She' s hurt her leg.
put	put	Have you put any sugar in my tea?

Exercise 15

Complete the following sentences with has or have.

1.	My dog a long shiny coat.	
2.	Our teacher a very kind face.	
3.	You a lot of homework to do.	
4.	Sam and I desks near the front of the clas	S.
5.	Paul two brothers and a sister.	
6.	My friend Andy a big house.	
7.	Micelong tails.	
8.	Most dogs sharp teeth.	
9.	I more toys than my friend	•
0.	These flowers a strange smell.	

Complete the sentence with the present perfect tense of the verbs in parentheses.

1.	The children	(make)	the house very messy.
2.	I (se	e) that actor in s	everal movies.
3.	The boys	(drink) all t	he soda in the refrigerator.
4.	Our dog	(hurt) its le	g.
5.	One of the workmen		(fall) off his ladder.
6.	She's sad because her frie	ends	(go) to the park without her.
7.	Dad	(have) a shower	already.
8.	I've been shouting so muc	ch that I	(lose) my voice.
9.	My sister's boyfriend		(buy) her a diamond ring.
10.	Alanhis eyes shut.	(do) this jigsaw	puzzle so many times that he could do it with

Exercise 17

Draw a circle around the correct past participle in each sentence below.

- 1. Your child has (broke/broken) my window!
- 2. Have you (eaten/ate) all your dinner?
- 3. I have (known/knew) Sally since we were in kindergarden.
- 4. Michael has (drew/drawn) a picture for his grandad.
- 5. The new girl seems nice, but I haven't (spoke/spoken) to her yet.
- 6. We've (drank/drunk) all the milk.
- 7. The ball has (went/gone) over the garden fence.
- 8. Has Tom (did/done) all his homework?
- 9. You have (been/was) late for school every day this week.
- 10. Help! I've (fell/fallen) down a hole!

The Future Tense

- To show future action use the verbs **shall** and **will** with another verb that describes the action.
 - You can use either shall or will with the pronouns I and we.
 - Use will with the pronouns you, he, she, it and they.
 - Will is also used with singular nouns like 'my dad' and with plural nouns like 'all the boys in my class'.

I shall do my homework after dinner.

I will miss you when you leave.

We shall take the dog for a walk later.

We will visit Grandma this weekend.

He will be home later.

She will help us cook the food for the party.

It will soon be dark outside.

I think it will be sunny tomorrow.

I expect they will give you a present.

Mom will be very pleased with you.

Your plant will die without water.

The school will soon need a lot of repairs.

John and I shall be glad when the exams are over.

Bill and Kim will be late for school if they don't hurry.

will as 'll when you use these words with pronouns:

full form contraction

I shall, I will I'll

Notes

You can shorten shall and

tuli tori	m	contraction	
I shall,	l will	1'11	
we shal	ll, we will	we'll	
you will		you'll	
he will		he'll	
she will		she'll	
it will		it'll	
they wi	II	they'll	
			١,

To make the negative form, use **will** and **shall** with **not**. The contraction for **will not** is **won't**.

I will not help you unless you help me first.

It won't be very sunny again until next summer.

You won't like this food. It's horrible!

We **shall not** go to the party without you.

To talk about **facts in the future** or **plans that will not change**, use the **simple present tense**.

Tomorrow is Sunday.

Summer vacation ends on Friday.

The new library **opens** next week.

We fly to Paris on Wednesday.

- You can also talk about **plans for the future** and other **future happenings** by using **be going to** and another verb. Remember to:
 - Use am and was with the pronoun I.
 - Use is and was with the pronouns he, she and it, and with singular nouns like 'my mom' and 'the teacher'.
 - Use are and were with the pronouns we, you and they, and with plural nouns like 'my friends' and 'John and Sally'.

I am going to visit my cousin tomorrow.

I am going to see the new Star Wars movie next week.

My friend John is going to move to Chicago next year.

Dad is going to buy me a skateboard.

Aunt Jane is going to have another baby soon.

It is going to be windy tomorrow.

I hope someone is going to fix the television soon.

You are going to help me, aren't you?

My friends are going to teach me how to play chess.

Mom and Dad are going to buy a new computer.

Your books are going to fall off the shelf if you're not careful.

Are you going to read your book now?

Deci	ide whether shall and will are used c <u>orre</u> ctly in each sentence. Put a checkmark
1	in the box for a correct use and an $x \mid x$ in the box for an incorrect use.
1.	My dad will be home later.
2.	I will never forget my days at school.
3.	Tom and Kumar shall come with us.
4.	The weather report says that it shall be sunny again tomorrow.
5.	We will miss my cousins when they leave.
6.	Raj and I shall feel happier when the exams are over.
7.	It will be late when we arrive in London.
8.	I shall stay awake all night and watch for Santa Claus.
9.	My grandparents shall enjoy coming to our house for Christmas.
10.	The winter holidays shall give us all a good rest.

Exercise 19

Read the pairs of subjects and verbs below. Then write sentences about future events using the correct form of **be going to**. For example, for the first sentence you could write:

My friend Tom is going to sleep at my house tonight.

1.	subject My friend Tom	verb sleep	
2.	We	ride	
3.	The dog	catch	
4.	Uncle Andy	come	
5.	It	rain	
6.	We	eat	
7.	Jamal and I	have	
8.	The teachers	read	

do, does and did

- The verb **do** is used to talk about actions. The words **do** and **does** are the simple present forms of the verb **do**.
 - Use do with the pronouns I, we, you and they, and with plural nouns such as 'my parents' and 'Tom and Susan'.
 - Use **does** with the pronouns **he**, **she** and **it**, and with **singular nouns** such as 'my dad' and 'the teacher'.

I always **do** my homework after dinner.

I do drawings with colored pencils.

We **do** our shopping at the supermarket.

You do magic tricks very well.

They do their housework on the weekend.

Mom and Dad do the cooking together.

Jim and Alan always do well in math tests.

The artist does beautiful paintings.

She does very interesting work.

He does the washing and she does the cooking.

Julie always does her exercises before breakfast.

My friend Hannah does karate at a local gym.

The vacuum cleaner does a better job than the broom.

Here is a table to help you remember how to use **do** and **does**.

	singular	plural
first person	I do	we do
second person	you do	you do
third person	he does she does it does	they do they do they do

The simple past form of **do** is **did**.

I did my homework but forgot to take it to school.

Sally did her hair in front of the mirror.

The boys did very badly in their spelling test.

Paul and Roger did some magic tricks for us.

The children did the housework while their parents relaxed.

To make the negative form of verbs in the simple present tense, use **do** and **does** with **not**.

I do not have any brothers or sisters.

We do not want any more bread, thank you.

My brother and I do not like football.

You see beautiful mountains in Scotland but you do not see much sunshine.

Mom does not buy our food at that supermarket.

Jenny does not eat lunch at school because she does not like the food.

My cat does not make as much noise as your dog.

The simple past tense of **does not** and **do not** is **did not**. The contraction is **didn't**.

Maggie did not have long hair when I first met her.

I got sunburned because I did not wear my hat.

The teacher didn't give us any homework.

Mom and Dad didn't buy me a cell phone for my birthday.

You didn't take the dog for a walk last night.

Notes

Here are the contractions you can use when **do**, **does** and **did** are used with **not**.

full form	short form	full form	short form
I/we do not	I/we don't	I/we did not	I/we didn't
you do not	you don't	you did not	you didn't
they do not	they don't	they did not	they didn't
he/she/it does not	he/she/it doesn't	he/she/it did not	he/she/it didn't

Complete the following sentences with do, does or did.

1.	I always	my homework in my roo	m.
2.	Mom and Dad usua	allythe laundr	y together.
3.	You	the same math problems last	t week.
4.	We always	our shopping at the fo	armers' market.
5.	The children	their work quietly wh	nile the teacher looks at their
	homework.		
6.	Uncle David	magic tricks when h	e comes to visit.
7.	Last night, Mom	her exercises be	fore bedtime.
8.	Anna played the pia	ano and Rachel	_ a lively dance.
9.	Kamal always	well in math tests.	
0.	If John	the cooking, will you	the dishes?

Exercise 21

Complete the following sentences with the contractions don't, doesn't or didn't.

1.	Katy go t	o school on the bus.
2.	I like cho	colate ice cream.
3.	If the weather	improve, we'll have the party indoors.
4.	worry ab	out the mess. It does not matter.
5.	l answer	all the questions on the math test.
6.	Mom and Dad	work on weekends.
7.	My sister and I	visit Grandma last Sunday.
8.	My friend John	finish his homework yesterday.
9.	Our neighbors	like dogs very much.
10.	Our teacher	speak Japanese.

The Infinitive

The **infinitive** is the base form of a verb. It is often preceded by the word **to**.

Infinitives often appear **after other verbs**.

The rain began to fall.

Sally and I agreed to meet this afternoon.

I've arranged to see the doctor at 3 o'clock.

I hope to visit Disneyland someday.

I like to ride my bike in the street.

My parents have decided to buy a new car.

Paul is learning to swim.

I didn't mean to upset you.



Some verbs have an **object before the infinitive**. In these examples the objects are printed in color.

Simon asked me to help him.

The teacher told **us** not **to run** in the corridor.

Susie persuaded her friends to play on the team.

The manager allowed the staff to leave early.

Infinitives often appear **after adjectives**. In these examples the adjectives are printed in color.

The boys were **afraid to cross** the busy road.

I'm very pleased to see you again.

This problem will be difficult to solve.

The shelf is too **high to reach**.

Don't you think it's rude to ignore the new girl in class?

The experiment was interesting to watch.

You're welcome to come with me.

You can also use infinitives **after some nouns and pronouns** to say what you are using something for.

Take a book to read.

I phoned for a taxi to take us to the airport.

Has everyone got something to drink?

I've got lots of nice clothes to wear.

Find a space on the floor to sit in.

Infinitives sometimes follow words like how, what, which and where.

My brother is learning how to cook.

I can't decide which to choose—the ice cream or the pudding.

I don't know what to say.

Sally can't remember where to hang her coat.

Infinitives are also used **after helping verbs** such as **will, can, should, may** and **must**. After these helping verbs use infinitives without the word **to**.

can swim.

We think she will win the race.

You **must try** harder.

Do you think we **should wait**?

May I come in?



The helping verbs will, can, should, may and must are called auxiliary verbs.

The Imperative Form of Verbs

When you give an order or command, use the base form of a verb, such as give, read or come. This base form is called the imperative.

Open your books to page 25.

Stop and **look** before you cross the road.

Come to the front of the class.

Show me your homework.

Read the first sentence out loud.

Choose a partner and **stand** in a circle.

Imperatives are very direct. To be more polite, you can use **please** before the imperative.

Please show me your homework.

Please read the first sentence out loud.

Please come to the front of the class.

To make negative imperatives, use **do not** or **don't** before the base form of the verb.

Do not bring calculators into the exam room.

Please don't change anything on my computer.

Gerunds

A **gerund** is the **ing** form of a verb used as a noun. Sometimes a gerund is called a **verbal noun** because it comes from a verb.

Running is a good way to keep fit.

Susan is very good at drawing.

He loves dancing and singing.

Have you ever tried sailing?

I don't like watching television.

We enjoyed visiting our grandparents.

Notes

Sometimes it is difficult to know whether an **ing** word is a **gerund** or a **present participle**. If you can replace the **ing** word or its phrase with the pronoun **it**, then the word is a gerund. Look again at the examples on the left. Try replacing the words in bold with **it**.

Some gerunds can be used **in front of other nouns**, like adjectives.

a **washing** machine = a machine that does washing

a **shopping** bag = a bag for carrying your purchases

walking boots = boots you wear for walking in the countryside

gardening clothes = clothes you wear for gardening

Look at the following half-sentences that contain adjectives. Complete each sentence with an **infinitive**. For example, for the first sentence you could write:

	I was too afraid to touch the spider.							
1.	I was too afraid							·
2.	Mom and Dad are happy							
3.	She seemed very pleased							
4.	The book was very interesting							
5.	Is your hand small enough							?
6.	The dog looked too tired							·
7.	The wall was impossible							·
8.	The first question wasn't easy							·
9.	It was embarrassing							·
10.	The sea was warm and wonderful							·
	ivaraisa 23							
E	exercise 23							
)eci	ide whether or not each sentence uses the in	Г		ly. M	ark a	ı corr	ect u	se
)eci		Г		ly. M	ark a	ı corr	ect u	se
eci ith	ide whether or not each sentence uses the in	Г		ly. M	ark o	ı corr	ect u	se
Peci vith 1.	ide whether or not each sentence uses the in a checkmark 🗸 , and an incorrect use wit	Г		ly. M	ark d	ı corr	ect u	se
Peci vith 1. 2.	ide whether or not each sentence uses the in a checkmark , and an incorrect use wit She likes play in the park.	Г		ly. M	ark d	ı corr	ect u	se
Deci 1 . 2. 3.	ide whether or not each sentence uses the in a checkmark , and an incorrect use wit She likes play in the park. The sun was beginning to shine.	Г		łly. M	ark o	ı corr	ect u	se
1. 2. 3.	ide whether or not each sentence uses the in a checkmark , and an incorrect use with She likes play in the park. The sun was beginning to shine. I decided to help Dad with the dinner.	Г		ly. M	ark d	ı corr	ect u	se
2. 3. 4. 5.	ide whether or not each sentence uses the in a checkmark , and an incorrect use with She likes play in the park. The sun was beginning to shine. I decided to help Dad with the dinner. Mom asked me close the window.	Г		ly. M	ark d	ı corr	ect u	se
2. 3. 4. 5. 6.	ide whether or not each sentence uses the in a checkmark , and an incorrect use with She likes play in the park. The sun was beginning to shine. I decided to help Dad with the dinner. Mom asked me close the window. The teacher warned me to be quiet.	Г		łly. M	ark a	ı corr	ect u	se
2. 3. 4. 5. 6.	ide whether or not each sentence uses the in a checkmark , and an incorrect use with She likes play in the park. The sun was beginning to shine. I decided to help Dad with the dinner. Mom asked me close the window. The teacher warned me to be quiet. I didn't know which tool use. We couldn't decide how many cakes to buy.	Г		ly. M	ark a	corr	ect u	se
2. 3. 4. 5. 6.	ide whether or not each sentence uses the in a checkmark , and an incorrect use with She likes play in the park. The sun was beginning to shine. I decided to help Dad with the dinner. Mom asked me close the window. The teacher warned me to be quiet. I didn't know which tool use. We couldn't decide how many cakes to buy. Can I to watch the TV, Mom?	Г		ly. M	lark d	ı corr	ect u	se

Study the following pairs of verbs and nouns. Then write a sentence using each pair with the verb as an **imperative**. Try to use negatives in some of your sentences. For the first pair, you could write:

	Show him the picture.		or	Don't show him the picture.
	verb	noun		
1.	show	picture		
2.	bring	bike		
3.	eat	sandwiches		
4.	wash	hands		
5.	listen	parents		
6.	wait	name		
7.	sleep	classroom		
8.	make	noise		

Exercise 25

Make a **gerund** from each verb below. Then write a sentence using that gerund. For example, the gerund you can make from the first verb is **cycling**. You could write the sentence:

She loves cycling in the countryside.

	verb	gerund
1.	cycle	cycling
2.	paint	
3.	eat	
4.	sleep	
5.	watch	
6.	bake	
7.	fly	
8.	cook	

6 Auxiliary Verbs

Auxiliary, or helping verbs, are used before infinitives to add a different meaning. For example, you use auxiliary verbs to say:

- that someone is able to do something,
- that someone is allowed to do something, or
- that someone has to do something.

The hellping verbs are can, could, would, should, ought to, will, shall, may, might and must.

can and could

Use can and could to say that someone is **able to do something**.

She can draw really good pictures.

Philip **can run** faster than Matt.

Can you ride a bike?

Can you **help** me with my homework?

She **could** already **read** before she started school.

I ran as fast as I could.

Our teacher said we **could go** home early.

Sarah **could not come** to the party because she was ill.

You may also use can and could to say that someone is allowed to do something.

My mom says you can come to our house for dinner.

Dad says I can't walk to school on my own.

You **can't go** in there without a ticket.

Mom said I **could have** ice cream after my dinner.

The big sign on the gate said PRIVATE, so we **couldn't** go in.

Notes

- **Could** is the simple past tense form of can.
- When you put **not** after **can**, write it as one word: cannot.

They cannot find their way home.

■ The contraction of **cannot** is can't, and the contraction of could not is couldn't.

They **can't find** their way home.

I'm full. I can't eat any more.

Sarah couldn't come to the party because she was ill.

Can and could are also used for asking for information or help, for offering something, and for suggesting something.

Can you tell me if this train goes to Topeka?

Could you show me where the accident happened?

Could you open that window, please?

You can borrow my pen, if you like.

Your sister could come with us, if she wanted to.

I could lend you my football.

We can go to the library instead.

You could ask your dad to help us.

John can borrow his brother's skates.

will and would

Use will and would when you are asking someone to do something.

Will you please stop making that noise?

Would you pass me that book, please?

Please, will you close the door?

You can also use will and would to offer something or to suggest something.

Will I hold this end of the rope?

Will I carry the bag for you?

Would you like another drink?

Which cake would you like?

Notes

The contraction of will not is won't and the contraction of would not is wouldn't:

Won't you stay and eat with us?

Wouldn't it be better to wait?

shall and should

You can use **shall** and **should** to **ask for advice**, **offer something** and **suggest something**.

Should I bring waterproof clothes?

Should I phone the police?

Shall we go home now?

Shall I go by car, or will it be better to walk?

Shall I help you with that heavy bag?

You should try that new French restaurant.

ought to

You use **ought to** to **make strong suggestions** and **talk about someone's duty**.

You look tired. You ought to go to bed early tonight.

I ought to get more physical exercise.

We ought to lock the door when we leave home.

You ought to turn off the computer when you're not using it.

You ought to know how to spell your own name.

The teacher ought to make his classes more interesting.

must

Use must to talk about things that you have to do.

I must mail this letter today.

You must speak louder. I can't hear you.

Children must not play with matches.

Go to bed now. Oh, must I?

Why must I do my homework tonight?

Notes

- Must keeps the same form in the past tense.
- The contraction of must not is mustn't.

She mustn't let the dog sleep on her bed.

may and might

Use may to ask if you are allowed to do something and to tell someone that they are allowed to do something.

"May I go out to play now?" "Yes, you may."

May I borrow your pen?

Please may I see your ticket?

John may leave now, but Sally may not.

May Kenny come with us to the movies?

Use may and might to talk about things that are possible or likely.

Take an umbrella. It might rain.

I may not have time to go swimming tonight.

We might go to the party later.

If you're not careful, you may hurt yourself.

"Are you going to the concert?" "I don't know. I might or I might not."

Verb Phrases

A **verb phrase** consists of a **verb** and a preposition such as **after**, **into** and **over**. The **preposition** gives the verb a special meaning.

Here are some sentences that contain phrasal verbs. Read the meanings in parentheses.

Who **looks after** (= takes care of) the baby when your parents are at work?

Mike has blond hair and blue eyes. He **takes after** (= *looks like*) his mother.

Dad **bumped into** (= met by chance) an old friend at the station.

My sister is getting into (= is starting to be interested in) pop music.

Is your mom **getting over** (= recovering from) her illness?

Some health inspectors came to **look over** (= *inspect*) the factory.

We hoped that the thieves **wouldn't get away with** (= escape punishment for) their crime.

I'm going to the store because we've run out of rice (= used all our rice).



Some verb phrases have three parts:

get away with run out of

Exercise 1

Complete the sentences below by writing can or can't on the blanks.

- 1. You _____ borrow my book, if you want to.
- 2. Sam looked everywhere but he _____ find his pencil.
- 3. Don't help me. I ______ do it by myself.
- 4. Sandy _____ open the window. She's not tall enough to reach it.
- 5. "Why _____ John come out to play?" "Because he's ill."
- 6. This is a film for adults only. Children _____ watch it.
- 7. _____you help me with this heavy bag?
- 8. They've lost the map and _____ find their way back to the hotel.

Complete the sentences using **would** or **wouldn't** with a verb from the list below. The first one has been done for you.

	stop	work	help	take	like		
	wait	buy	be	move	enjoy		
1.	We hoped it	would be	sunny	for our picnic.			
2.	I pushed the h	orse hard but it					
3.	I asked Dad if	he	n	ne some ice cream.			
4.	4 you some more orange juice?						
5.	5. Sally switched on her computer but it						
6.	Mom and Dad	d said they		me to the zoo as o	ı treat.		
7.	7. We sat in the house and wished the rain						
8.	Uncle David s	aid he		_ me with my homework	ζ.		
9.	The man said	he	u	ntil the doctor was free.			
10.	I knew you		playing	my new video game.			
E	xercise 3						
Tell v	vhether each s	entence below us	es may or ma y	not correctly. Show a	correct use		
		✓ or an incorre					
1.	Andrew may n	ot go out to play n	ow because he	has finished his homewo	rk.		
2.	Take an umbre	ella. It may not rain	l .				
3.	Please may we	e not watch televisi	on now?				
4.	You may not h	urt yourself with th	at sharp knife.				
5.	I may come ou	ıt to play later if I'r	n feeling better.				
6.	They are late.	The bus may not h	ave broken dow	n.			
7.	"May I read th	ne story you have w	ritten?" "Yes, yo	u may not."			
8	"May Andrew	stay for dinner?" "	Yes he may"				

Complete the sentences using should or s	shouldn't and a verb fro	m the list below.
The first one has been done for you.		

	go	eat	stop	believe	think
	wait	try	read	let	listen
1.	They	should stop maki	ng all that noise. It	s disturbing people).
2.	Mom sa	ys I	_ more vegetables.		
3.	We	everyt	hing we see on tele	vision.	
4.	You	more	about other people	and less about you	ırself.
5.	lt's getti	ng late. I	home now.		
6.	You	your b	est.		
7.	You	letters	that are addressed	d to other people.	
8.	Parents		_ their children go	out after dark.	
9.	Students	3	outside the door u	ıntil the teacher tel	ls them to come in.
10.	Children	1	to the advice the	eir parents give the	m.
E	xercise	5			
Now	rewrite	the sentences from Ex	cercise 4 above, us	sing ought to or o	ught not to.
1					
1.					
2.					
۷.					
3.					
٥.					
4.					
⊸.					
5.					

6.						
7.						
0						
8.						
9.						
10.						
E	xercise 6					
	plete the se has been do	entences using mus one for you.	t or mustn't with	h a verb from the li	st below. The fir	st
	go steal	eat be	stop read	believe park	tell listen	
	go steal	eat be	stop read	believe park	tell listen	
1.	•		read		listen	
	steal	be	read at the curb and	park	listen	
2.	YouChildren	be	read at the curb and to the tea	park d look before you cro	listen	
2.	You Children You	be must stop	read at the curb and to the tea everything you	park d look before you cro cher if they want to l r friends tell you.	listen oss the street. learn.	
2.3.4.	You Children You	be must stop	read at the curb and to the tea everything you the question co	park d look before you cro cher if they want to l r friends tell you. arefully before you w	listen oss the street. learn. vrite the answer.	€S
 2. 3. 4. 5. 	YouYou You If you want	must stop	read at the curb and to the tea everything you the question co	park d look before you cro cher if they want to l r friends tell you. arefully before you w	listen oss the street. learn. vrite the answer.	es
 2. 3. 4. 5. 6. 	You You You If you want	be must stop to be healthy, you	read at the curb and to the tea everything you the question co out on your ow	park d look before you cro cher if they want to l r friends tell you. arefully before you w a lot of fru n at night.	listen oss the street. learn. vrite the answer.	es
 2. 4. 6. 7. 	You You You If you want You We	be must stop to be healthy, you	read at the curb and to the tea everything you the question co out on your ow because it is we	park d look before you cro cher if they want to l r friends tell you. arefully before you w a lot of fru n at night. rong.	listen oss the street. learn. vrite the answer. its and vegetable	es.

always

the truth.

10. You

Adverbs and Adverb Phrases

Adverbs are words that tell you more about verbs, adjectives and other adverbs. Many adverbs end in ly. You make these adverbs by adding ly to adjectives.

She writes **neatly**.

The traffic was moving **slowly**.

We waited **patiently** to see the doctor.

They waved goodbye sadly.

David sings beautifully.

The children walked quickly into the classroom.

70763

Some words that end in ly are not adverbs. Some **adjectives** end in ly too. For example:

Sam was feeling very **lonely**.

She was wearing a **lovely** dress.

It was a very **lively** party.

Adverb phrases are groups of words that functions as single adverbs to describe the action of the verb.

Are you sitting in a comfortable chair?

Mr. Dickson always dresses in fashionable clothes.

He draws cartoons like a real cartoonist.

The train arrived on time.

Adverbs of Manner

Some adverbs and adverb phrases describe **the way** people do things. They answer the question "How?"

The girls answered all the questions correctly.

He was driving **carelessly**.

The plane landed **safely**.

Katy plays the piano skillfully.

Sam is behaving like a baby.

Please speak in a clear voice.

She writes in a very grown-up way.

You can buy fruit very cheaply in this shop.

They sell everything at very low prices.

David sings like a professional singer.



Adverbs of Time

Some adverbs and adverb phrases answer the question "when?" They are called adverbs of time.

I'm going to my new school tomorrow.

The train has already left.

We moved into our new house last week.

My big brother goes to college in the autumn.

Our favorite TV program starts at 6 o'clock.

It rained heavily **last night**.

We're going on a trip in a few days' time.

We'll leave as soon as possible.

My shoes will be too small for me **next year**.

I haven't seen Mom this morning. Is she working today?

Adverbs of Place

Some adverbs and adverb phrases answer the question "where?" They are called adverbs of place.

It's very sunny but cold **outside**.

The boys are playing **upstairs**.

That's our ball there.

I couldn't find my book anywhere.

They live in a house **nearby**.

The dog is **in the garden**.

Flowers like these grow in the park.

We're going to New York City on our school trip.

My brother is studying at an English university.

They live on the northern side of the island.



Adverbs of Frequency

Some adverbs and adverb phrases answer the question "how often?" They are called adverbs of frequency.

Katy practices the piano regularly.

The children **always** go to school on the bus.

I'll **never** make that mistake again.

Have you ever been to Japan?

We've been to Disneyland twice.

The shops are **often** very busy.

The newspaper is delivered daily.

We walk home from school every day.

I clean my bedroom every week.

Have you forgotten my name? I've told you three times already.

Dad polishes his shoes twice a week.

You should go to the dentist once every six months.

Adverbs of Duration

Some adverbs and adverb phrases answer the question "how long?" They are called adverbs of duration.

The library is **temporarily** closed.

We're staying in a hotel overnight.

The teacher left the classroom **briefly**.

The snow lasted for three days.

Mom was away a very long time.

Stand still for a moment while I comb your hair.

He talked to his girlfriend for over an hour.

We waited for ages for a bus.

I haven't seen my cousins for two years.

We stayed up **all night** talking.



Adverbs of Emphasis

We have seen that most adverbs describe verbs, but remember that some adverbs also **describe adjectives or other adverbs**. They are usually used to **add emphasis**.

Here are some examples. The emphasizing adverbs are printed in bold. The adjectives or adverbs they describe are printed in color.

Anna can run really fast.

That's a **very good** drawing.

My rice is **too hot**.

The film was just terrible.

Your excuses are completely unbelievable.

These old tools are totally useless.

She sings quite beautifully.



Exercise 1

Choose an adjective from the box and turn it into an **adverb** to complete the sentences below. The first one has been done for you.

close	firm	bright	neat	careful	
quick	sad	regular	quiet	clear	

- 1. She writes very <u>neatly</u>.
- 2. You have to talk _____ when you're in the library.
- 3. Carry the glass ______ so you don't drop it.
- 4. You should exercise ______ if you want to stay fit.
- 5. "Goodbye. I'm going to miss you," she said _____
- 6. The sky was blue and the sun was shining _____.
- 7. If you follow us ______, you won't get lost.
- 8. I can't understand you. Please speak more _____.
- 9. Let's walk _____ so we get home before it starts to rain.
- 10. Attach the sign _____ to the wall.

Are the bold words in the following sentences adverbs or adjectives? Write **adverb** or **adjective** on the line after each sentence.

1.	The teacher smiled kindly .	
2.	She has a lovely smile.	
3.	The children in my class are very friendly .	
4.	John had no friends and felt very lonely .	
5.	It was raining, so they wisely decided to stay in.	
6.	My dad buys a daily newspaper.	
7.	Some snakes are deadly .	
8.	I've nearly finished my homework.	
9.	I shook hands politely with the head teacher.	
10.	They played some very lively games.	

Exercise 3

Circle the verb in each sentence below. Then underline the adverb or adverb phrase that describes the verb. What kind of adverb is it? Write **M** for manner, **T** for time, **P** for place, **F** for frequency or **D** for duration in the box after each sentence. The first one has been done for you.

1.	Kent did his homework carelessly.	M
2.	We start our vacation next week.	
3.	Farah read the poem in a very clear voice.	
4.	The accident happened during the afternoon.	
5.	The man walked very slowly.	
6.	My cousin arrived yesterday.	
7.	I left my schoolbag in the car.	
8.	It stopped raining for a few minutes.	
9.	Dad goes jogging regularly.	
10.	We eat our meals in the dining room.	

outside

this morning

Complete the sentences with an **adverb** or **adverb phrase** from the box. The kind of adverb you will need is in parentheses after each sentence. The first one has been done for you.

ever

on the bus

clearly

C	all day	in old clothes	for a week	already	every day
1.	His face wo	as dirty and he was d	lressed in	old clothes	. (manner)
2.	Have you _		been in c	a plane? (freque n	ісу)
3.	She was so	ill that she missed so	chool		(duration)
4.	I did some	homework last night	and finished it		(time)
5.	We went		to play. (place)	
6.	Dad takes	the dog for a walk		(free	quency)
7.	Sally left he	er pencil case		(place)	
8.	Speak		so everyone	e can hear you. (r	nanner)
9.	It was a fin	e day and the childre	en played in the gar	den	. (duration)
10.	"Go and do	your homework." "I'	've		done it." (time)


8 Prepositions and Prepositional Phrases

Prepositions are words that show a connection between other words. Most prepositions are little words like **at**, **in** and **on**. Prepositional phrases are groups of words, such as **out of** and **on top of**.

Preposition or Adverb?

Some words can be used either as prepositions or as adverbs. If the word is followed by a noun or a pronoun, it is a preposition.

Look at these pairs of examples. In each of the sentences marked **preposition**, there is a noun or pronoun after the preposition. This noun or pronoun is called the **object of the preposition**. Notice that objects are printed in color.



Prepositions of Place

Some prepositions show where something happens. They are called **prepositions of place**.

Sally was sitting **under** a tree.

There's a wooden floor **underneath** the carpet.

Some geese flew over their house.

John and Sarah were hiding **inside** the wardrobe.

There was a tree **beside** the river.

I have a friend who lives in Wyoming.

A big truck parked in front of their car.

The cat jumped **on top of** the cupboard.

One girl sits **in the middle of** the playground and the others dance round her.

Prepositions of Time

Some prepositions show when something happens. They are called **prepositions** of time.

School starts at nine o'clock.

I brush my teeth **in** the morning and **at** night.

We're going to the zoo **on** Saturday.

No, you can't watch a video. It's **past** your bedtime already.

I visited my grandparents **during** the summer.

You must finish the work by Friday.

I'll do my homework **before** dinner.

"Mom, can you help me with my homework?" "Not now. You'll have to wait **until** this afternoon."

Prepositions of Direction

Some prepositions show where something is going. They are called **prepositions** of direction.

The boys chased after each other.

The football rolled **down** the hill.

A man was walking his dog along the riverbank.

The freeway goes right through the city.

We were travelling towards Miami.

A girl went past them on a bike.

This road leads **away from** the stadium.

They watched the train pull out of the station.



Prepositions with Special Uses

Many prepositions are used in other ways. Here are some of them.

of

I bought a bag of rice and a quart of milk.

Would you like a glass of orange juice?

Kathleen is a member **of** the chess club.

I need three pieces of paper.

Most **of** the children in my class like school.

There are several ways **of** cooking meat.



for

I made this bookmark for Mom.

Is there room for me on this seat?

I'd like a new computer **for** Christmas.

We're going downtown for a meeting.

What's this bag for?

This word is too difficult for me to spell.



with

He pounds nails in with a hammer.

Mix the flour with water.

She painted the picture with her new paints.

Would you like to come with us to the arcade?

I can do difficult problems with help from Mom.

Who is the man with the beard?

Michael came home with dirty hands.

Cross the busy street with care.



except and instead of

I like all kinds of food **except** pasta.

Everyone likes chocolate **except** Tom.

We go to school every day except Saturday and Sunday.

You should eat fruit instead of candy.

Dad is coming to the theater with us **instead of** Mom.

We could watch TV instead of reading our books.



like, as and than

The words like, as and than are used to compare things.

Kathleen looks like her dad.

Andrew smiles like his mother.

Peter sings like a professional singer.

Are these shoes the same **as** those?

Sue is nearly as tall **as** the teacher.

My backpack is bigger **than** John's.

Dad is taller than all of us.

This painting is more beautiful than that one.

The neighborhood streets are less busy **than** downtown streets.



Prepositions with Adjectives, Verbs or Nouns

Prepositions are used with some **adjectives**. The adjectives in these examples are printed in color.

Dad was angry with us.

We were **afraid** of the big dog.

She's not very interested in sports.

John is very **good at** drawing.

Mr. Lee is **pleased with** our work.

The teachers are always kind to us.

What's wrong with the computer?

Prepositions are used with some **verbs**. The verbs in these examples are printed in color.

I'm looking for my pencil. Have you seen it?

Can you think of another word for 'pleased'?

Does this book belong to you?

We're listening to CDs.

I agree with you.

I lent my skateboard to Sue.

Tell me **about** the show you saw.

Cut the cake into five pieces.

They **borrowed** money **from** the bank.



Prepositions are used with some nouns. The nouns in these examples are printed in color.

What's the **answer to** this question?

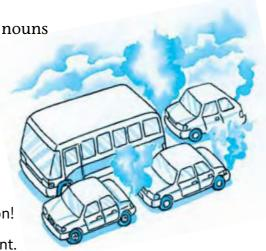
Is there a reason for this delay?

What's the **matter with** you?

Here's an example of good behavior.

Congratulations on winning the competition!

Traffic can cause damage to the environment.



Underline the **prepositions** in the following sentences.

- 1. There was a sign above the door.
- 2. The ball rolled under a car.
- 3. She put the letter in her pocket.
- 4. Sam hid behind the fence.
- 5. Tuesday comes after Monday.
- 6. Mr. Shin is from Korea.
- 7. The train went through the station without stopping.
- 8. I left the book on the table.
- 9. My favorite TV program starts at 6:00 o'clock.
- 10. There's a path between the two houses.

Exercise 2

Complete the following sentences with the **prepositions** from the box. The type of preposition you need is in parentheses. The first sentence has been done for you.

	after in	under before		toward at	during away from	on across	
1	. A cat was s	itting	on	the roof of my co	ır. (place)		

- 2. Some people were talking _____ the movie. (time)
- 3. A man was coming _____ us on his bike. (direction)
- 4. The party starts _____ six o'clock. (time)
- 5. She put the book _____ her bag. (place)
- 6. We walked _____ the street to the park. (place)
- 7. I'll be late for school! It's _____ nine o'clock already! (time)
- 8. She keeps her slippers _____ her bed. (place)
- 9. We always wash our hands _____ meals. (time)
- 10. She ran _____ the dog because she was frightened. (direction)

Circle the **preposition** in each sentence. Then underline the noun or pronoun that is the **object of the preposition**. The first one has been done for you.

- 1. There is a new bookstore across the street.
- 2. Which letter comes after D?
- 3. She found the missing ticket under the carpet.
- 4. We opened the cupboard and found nothing in it.
- 5. Mom keeps a family photograph on her desk.
- 6. Students mustn't talk during the exam.
- 7. Our vacation starts on Friday.
- 8. You can play outside after lunch.
- 9. We ran inside the house when it started to rain.
- 10. A plane flew over their heads.

Exercise 4

Complete each sentence by using a preposition from the box.

	of	for	with	except	instead of
1.	We baked a cake _		Mom's birthday.		
2.	All the boys went sv	wimming	Tom.		
3.	Can I come	you	to the beach?		
4.	Most	_ the childre	n in my class like c	computer games.	
5.	Stir the sauce	a v	wooden spoon.		
6.	Would you like rice		pasta?		
7.	How many pounds		hamburger did	you buy?	
8.	Dad is good at ever	ything	cooking		
9.	Children, what wou	ld you like	dinn	er?	
10.	Who's the lady		the long blonde ho	air?	

Read the following sentences. Then tell whether **like**, **as** and **than** are used correctly in each sentence. Put a checkmark \checkmark in the box for a correct use and put an x \nearrow in the box for an incorrect use. If the wrong preposition is used, write the correct preposition on the line. The first one has been done for you.

1.	John is nearly as tall than his dad.	Х	as
2.	Our house is smaller than David's.		
3.	That car isn't the same like this one.		
4.	Sally plays tennis like a professional player.		
5.	This video is longer than the one we watched last night.		
6.	Whales look as dolphins but they're much bigger.		
7.	The wind sometimes sounds like a howling dog.		
8.	This ring is more expensive as that one.		
9.	The sea was as calm as a swimming pool.		
10.	Mom is a few months younger than Dad.		

9 Conjunctions

Conjunctions are words used to link words, phrases or clauses. Some common conjunctions are **and**, **but** and **or**.

and, but and or

Use **and** to link words that are **similar**.

We buy fruit **and** vegetables at the grocery store.

The president visited towns **and** cities across the country.

The house is warm **and** comfortable.

The weather was cold **and** windy.

There were several cars **and** trucks in the street.



and



Use **but** to link words that are **different** and do not normally go together.

He works quickly but neatly.

The teacher is firm **but** fair with the children.

The musicians are young **but** very talented.

The weather was sunny **but** cold.

Karate is tiring **but** fun.

We want a vacation that's interesting but relaxing.

Some animals are big **but** gentle.

Use **or** to talk about **choices**.

You can have a soda **or** lemonade.

Would you like pasta **or** rice?

Who is cooking the dinner, Mom or Dad?

Does the sauce taste sweet **or** sour?

Do we turn right **or** left?

Is your sister older **or** younger than you?

Should the children bring bikes **or** skateboards?



or



The word **or** is often used with **not** and other negative words.

She does **not** like apple juice **or** orange juice.

I didn't see or hear anything strange.

He can't sing or dance.

They've **never** been to Europe **or** Asia.

Conjunctions Linking Phrases

Use the conjunctions **and**, **but** and **or** to link **phrases**. The phrases in these examples are printed in color.

We like going shopping and visiting museums.

I tell my parents and my best friend all my secrets.

Some of my toys are dirty and a bit broken.

The car is very old but still very reliable.

The weather was very sunny but rather cold.

I'm older than Anna but younger than Jack.

Is it quicker to go by train or by car?

You could call it a thin book or a thick magazine.

She couldn't decide whether to stay in bed or get up and take a shower.

Conjunctions with Lists

Use the conjunctions **and** and **or** with lists of words. Remember to put a **comma** between the words. Then use **and** or **or** between the last two words.

We bought milk, eggs, cheese and butter.

My favorite teachers are Mr. Lee, Mrs. Carter **and** Mr. Park.

In the morning I get up, take a shower, eat breakfast **and** brush my teeth.

Kathleen didn't have any paper, pens or pencils.

People travel to work by car, bus **or** train.

I haven't eaten breakfast, lunch **or** dinner.

Conjunctions That Join Sentences

Conjunctions are also used **to join two sentences** to make them one. Here are some examples with **and**, **but** and **or**.

Mom is working in the garden. Dad is busy in the kitchen. Mom is working in the garden and Dad is busy in the kitchen.

Sam is playing football. Eric is reading a book. Sam is playing football and Eric is reading a book.

I switched on the TV. There were no interesting programs on. I switched on the TV, but there were no interesting programs on.

Meera phoned her friend Anna. She wasn't at home. Meera phoned her friend Anna, but she wasn't at home.

Would you like to go to the movies? Shall we go for a burger?
Would you like to go to the movies or shall we go for a burger?

Hurry up! You'll be late for school. Hurry up or you'll be late for school!

Notes

A long sentence with two parts that are linked by and, but or or is called a compound sentence.

Other Words for and

There are other words for **and** that also join two sentences.

Dad washed the car. He polished it.

Dad not only washed the car, but he also polished it.

Sally baked the cake. She decorated it.

Sally **not only** baked the cake, **but** she decorated it **as well**.

John did his homework. He cleaned his room.

John **not only** did his homework, **but** he cleaned his room, too.

They visited Sydney. They also visited Hong Kong and Tokyo.

They visited Sydney, as well as Hong Kong and Tokyo.

Sam ran faster than Kim. He ran faster than David too.

Sam ran faster than **both** Kim **and** David.

Other Words Used for but

There are other words for **but** that also join sentences.

Grandpa is old but very fit.

Although Grandpa is old, he's very fit.

The weather was sunny but cold.

Even though the weather was sunny, it was cold.

The bus is slower than the train but it's cheaper.

While the bus is slower than the train, it's cheaper.

This computer is very old but reliable.

Though this computer is very old, it is very reliable.

Other Words for or

There are other words for **or** that name choices or join two sentences.

The movie wasn't funny. It wasn't interesting.

The movie was **neither** funny **nor** interesting.

You can do your homework now. You can do your homework after dinner.

You can do your homework either now or after dinner.

We could walk. We could take a taxi.

We could walk, or else take a taxi.



Conjunctions of Time

The conjunctions **before**, **after**, **since**, **until**, **when**, **while**, **as** and **as soon as** are used to say when something happens. They are called **conjunctions of time**.

Take the toy out of the box **before** you throw the box away.

Before you leave the house, be sure that you've got your backpack.

I usually do my homework **after** I have my dinner.

After I went to bed, I heard a strange noise downstairs.

We've moved to a new house since I last wrote to you.

Since the new teacher arrived, we all enjoy our work more.

You can't watch TV until you've done your homework.

Until the rice is cooked, we can't eat dinner.

I'll call you when I get home.

When the wind blows, the branches on the tree bend.

Dad watches TV while he does his exercises.

While we're waiting for the bus, let's play a game.

People stand back **as** the train goes through the station.

As the president's car goes past, everybody waves.

We went inside **as soon as** it started to rain.

As soon as you've finished your homework, let me see it.

Conjunctions of Place

The conjunctions **where** and **wherever** are used to talk about places. They are called **conjunctions of place**.

Does anybody know where Mr. Carter lives?

Where the road is narrow, big trucks can't get through.

The dog follows Andrew wherever he goes.

Wherever there are mountains, you will also find streams.

Conjunctions of Reason

The conjunctions **because**, **since**, **as** and **in case** tell why someone does something. They are called **conjunctions of reason**.

I sat down **because** I was feeling tired.

Because we arrived late, we missed the beginning of the play.

I took an apple **since** it was the only fruit in the bowl.

Since you have finished your homework, you can help me make dinner.

Mom switched off the TV **as** it was past my bedtime.

As you're my best friend, I'll lend you my new bike.

Take an umbrella in case it rains.

In case you forget the number, I've written it on this piece of paper.

Conjunctions of Purpose

The conjunctions **so**, **so that** and **in order to** tell what the purpose of something is. They are called **conjunctions of purpose**.

The children are wearing hats **so** they won't get sunburned.

John finished his homework before dinner **so** he could watch his favorite TV program.

Let's write down the address **so** we don't forget it.

We left early **so that** we wouldn't be late.

John took a map **so that** he wouldn't get lost.

I hid the comics under the bed **so that** nobody could find them.

She goes jogging every morning in order to keep fit.

In order to get to sleep, he reads a really boring book at bedtime.

Dad painted the walls white **in order to** make the room look brighter.

Complete the following sentences by adding and, bu	but or or
--	-----------

1.	Mrs.	Taylor is tall _	slim.

- 2. Learning geography is hard ______ interesting.
- 3. I don't like football _____ soccer.
- 4. Do you pull the handle _____ push it?
- 5. These tools are old _____ still useful.
- 6. We visited lots of castles _____ palaces in England.
- 7. The classes are quite difficult ______ I'm doing well.
- 8. I didn't know whether to turn left _____ right.

Exercise 2

Complete the following sentences by adding commas and **and** or **or**. The first one has been done for you.

- 1. You'll need paper scissors glue.
- 2. I don't enjoy football swimming homework.

You'll need paper, scissors and glue.

- 3. Shall we play tennis read a book watch TV?
- 4. Do you want to sit next to Peter David Sam?
- 5. We visited India Japan South Korea on our trip.
- 6. Mr. Carter likes classical music pop music jazz.
- 7. No one likes people who are rude mean cruel.
- 8. Dad has to make our breakfast help us get dressed take us to school.

You weren't at home.

Nobody answered.

Draw a picture of your favorite animal.

Choose the sentence from the box that goes with each sentence below. Join the two sentences with **and**, **but** or **or**. The first one has been done for you.

Put it in the fridge. We couldn't find it.

Will he drop it?

	o you want to play at my house? was closed.	Is Nicole smarter? She didn't know the answer.
1.	Shall I bring my computer games to your house? Shall I bring my computer games to your house o	r do you want to play at my house?
2.	We went to the supermarket.	
3.	Take this milk.	
4.	We looked everywhere for the key.	
5.	I phoned you this morning.	
6.	Jim asked the teacher.	
7.	Take a pencil.	
8.	Is Susan the smartest student in the class?	
9.	Do you think he'll catch the ball?	
10.	We knocked at the door.	

in case the ground is muddy.

Complete each sentence with one of the sentence parts in the box. Underline the conjunction in your sentence. The first one has been done for you.

so you're not tired in the morning.

٧	where I had spilled the juice. To he could show it to his friends.	since I last saw my cousin. until it is soft enough to eat.
	ecause it had started to rain.	while their dad cooked dinner.
1.	The children went inside The children went inside because it had so	tarted to rain.
2.	He took his new toy to school	
3.	Put on your apron	
4.	The children played in the garden	
5.	Wear your boots	
6.	You can watch a video	
7.	There was a mark on the carpet	
8.	Cook the pasta	
9.	Go to bed early	
0.	It's been six months	

10 Sentences

A **sentence** is a group of words that expresses a complete thought. Sentences always have a **subject** and a **verb**.

subject	verb
She	is working.
He	is reading.
The children	are playing.
They	are singing.

Four Kinds of Sentence

A declarative sentence makes a statement.

It is raining.

Tom likes football.

The school bell was ringing.

The children are playing with the dog.

Topeka is in Kansas.

An interrogative sentence asks a question.

Where are my keys?

Why is the sky blue?

Who is talking to the teacher?

Is this the way to the ice skating rink?

An exclamatory sentence makes a very strong statement called an exclamation. It shows a strong feeling such as surprise or anger.

What a kind thing to do!

How beautiful she is!

The silly boy!

Notes

A declarative sentence ends with a **period**.

Notes

An interrogative sentence ends with a **question mark** (?) instead of a period.

Notes

An exclamatory sentence ends with an **exclamation point** (!) instead of a period.

An imperative sentence gives an order.

Ask Tom to come and see me.

Don't tell me lies.

Please leave.

Go to your room!

Speak up!



An imperative sentence can end with an **exclamation point** (!) if the order is very firm.

Sentences with Objects

The **subject** of a sentence often does something to another person or thing. The person or thing that receives the action of the subject is called the **object** of the verb. Verbs that have objects are called **transitive verbs**.

Here are some sentences with transitive verbs.

subject	transitive verb	object
Dad	is reading	a book.
I	am cooking	dinner.
You	have broken	my new toy.
Mom	likes	her new car.
She	has forgotten	her backpack.
The dog	licked	my face.
Our ball	hit	a window.
They	visited	the museum.
Anna	is sewing	a dress for her doll.
Uncle Ben	sent	a package to his friend.

Verbs with Two Objects

Some verbs have two objects. Look at the sentence below.

The thing that Sam gives is 'a present', so a present is the direct object of the verb. But there is another object: 'Anna'. 'Anna' is the person that receives the present, so Anna is the indirect object of the verb. Many verbs have both direct and indirect objects. Here are some examples.

subject	verb	indirect object	direct object
Dad	is reading	the children	a story.
Grandma	is baking	me	a cake.
A kind man	showed	us	the way.
We	have brought	you	some new magazines to read.
Mr. Berg	is teaching	the children	French.
Jack	asked	the teacher	a question.
1	am writing	my friend	a letter.
She	sent	her cousin	an email.
John	has found	us	a secret place to play.
Uncle Andy	told	them	the good news.

Verbs with No Object

Some verbs don't have an object. A verb that does not have an object is called an **intransitive verb**. Here are some sentences with intransitive verbs.

Mr. Park usually **walks** to work. Anna **talks** a lot in class.

The sun is shining. It is snowing.

I don't **know**. We **have** already **eaten**.

The man **smiled**. Dad always **drives** carefully.

Miss Lee always **dresses** very smartly. Can your little brother **read**?

Tell whether each sentence below is a **declarative sentence**, an **interrogative sentence**, an **exclamatory sentence** or an **imperative sentence**.

The first one has been done for you.

1.	The girls were playing volleyball.	declarative sentence
2.	Where is my bike?	
3.	What a lovely dog!	
4.	It's snowing again today.	
5.	Please show me that pair of black shoes.	
6.	Can Anna come out to play?	
7.	Do your homework now.	
8.	What time is it?	
9.	Pass me the orange juice, please.	
0.	On weekends, I often go fishing with Dad.	
11.	Can your little brother read?	
12.	Speak in a loud, clear voice.	
13.	That was a fantastic game!	
14.	What fun this is!	
15.	Jamal really likes horses.	
E	xercise 2	

Underline the verbs in these sentences. Then tell whether each verb is **transitive** or **intransitive**. Put a checkmark in the correct box.

	tra	transitive verb		intransitive verb		
1.	Dad is baking bread.					
2.	We buy our food at the supermarket.					
3.	We are learning Latin.					
4.	Come with me now.					
5.	The children went to bed.					

Underline the objects in the following sentences. Write **D** for **direct object** or **I** for **indirect object** above each one. The first one has been done for you.

Uncle Bill gave Michael some money._

- 2. Mom is baking us a chocolate cake for Christmas.
- 3. The children crossed the road safely.
- 4. Please pass me that pencil.
- 5. Henry sent Sam a letter from Japan.
- 6. I've forgotten your name.
- 7. She's always giving her students advice.
- 8. We gave Dad a watch for his birthday.

Exercise 4

All the following sentences have **verbs with direct objects**. Rewrite each sentence, adding an **indirect object** to it. For example, for the first sentence you could write:

Dad bought Mom some flowers.

- 1. Dad bought some flowers.
- 2. The teacher found an empty seat.
- 3. The police officer showed her badge.
- 4. Rudy sent a postcard.
- 5. Will you buy some bread at the supermarket?
- 6. I'll bring my stamp collection.

Simple Sentences

A **clause** is a group of words that contains **one subject** and **one verb**. A sentence that consists of one clause is called a **simple sentence**. Here are some examples. The subjects are printed in bold and the verbs are printed in color.

The girls are playing baseball.

Sally found a good hiding place.

I am eating my breakfast.

Tom is wearing his new shoes today.

Will you help me?


The sky was very cloudy.

I can hear the birds.

Everyone was happy.

Is it raining again?





Compound Sentences

A **compound sentence** contains **two clauses** joined by a conjunction such as **and**, **or**, **but** or **so**. Look at these examples. The verbs in the clauses are printed in color. Notice that there are **two verbs**, one on each side of the conjunction.

Some people **are** always happy **and** some people **are** always sad. She **opened** the bag **and took out** a book.

Do you want coffee or would you prefer lemonade? Is that a bird or is it a plane?

John is good at English **but** he's not very good at math.

Michael wants to see Star Wars **but** his friends have already seen it.

Tom **dropped** his sandwich **so** I **gave** him mine. It **started** to rain **so** we **went** inside.

Conditional Sentences

To talk about things that are possible, you often use **if** in a sentence. A sentence with **if** is called a **conditional sentence**. Here is an example of a conditional sentence with the **if-clause** printed in color.

If it rains tomorrow, we shall not go to the beach.



In the **if-clause**, use a **verb** in the simple present tense. In the **main clause**, use **shall** or **will** and **an infinitive**. Here are some more examples. The if-clauses are in color and the main clauses are in bold print.

If there's no rice in the cupboard, we'll buy some more.

If we don't work hard, we'll never learn.

If we leave now, we'll arrive on time.

You may also put the main clause **before** the if-clause.

We'll play indoors if it rains.

You'll get sick if you don't eat good food.

Sam will do well in his piano recital if he practices regularly.

Positive and Negative Sentences

A **positive sentence** tells you about something that exists or something that is happening.

I like ice cream.

Michael is my brother.

The train leaves at five o'clock.

I'm feeling really tired.

She's finished her homework.

Dad is in the kitchen.

There's a cartoon on TV.



A **negative sentence** contains the word **not** or another **negative word**.

Negative sentences tell you that something does not exist or is not happening. Here are some examples. The negative words are printed in bold.

I'm **not** very good at math.

Tom isn't as tall as Alan.

We **didn't** hear you shout at us.

Meera hasn't read the Harry Potter books.

People can't see very well in the dark.

There's **nothing** interesting on TV tonight.

We've never been to China or Japan.

Nobody knows my secret.

There are **no** coins in my pocket.

Exercise 5

Are the following sentences simple sentences or compound sentences? Put a checkmark (\checkmark) in the correct box. For each compound sentence you marked, write the conjunction in the blank space next to it. The first one has been done for you.

	simple compound sentence sentence						
1.	The sun is shining and the sky is blue.			✓		and	
2.	Mom doesn't like spiders.						
3.	Eat plenty of fruit and vegetables.						
4.	Would you like rice or do you prefer pasta?						
5.	Is your bag red or green?						
6.	Sam saw me and he waved.						
7.	Pass me the dictionary, please.						
8.	I've never been to Ohio or Indiana.						
9.	Our new teacher is a young man.						
0.	Switch off the light and go to sleep.						

Match the **if-clauses** in the box with the **main clauses** below. Write two sentences for each pair of clauses. The first one has already been done for you.

	if they get no water if we all work together if you let me explain if you don't want to see this movie	if you don't write neatly if we don't leave now if I need help if you work hard						
1.	you'll do well in your exams							
	If you work hard, you'll do well in your exams.							
	You'll do well in your exams if you work hard.							
2.	we'll be late							
3.	I won't be able to read your story							
4.	we'll choose a different movie							
5.	the plants will die							
6.	we'll finish the job more quickly							

7.	I'll tell you what happened		
8.	I'll ask Mom and Dad		
E	xercise 7		
no, r	rite the following sentences to make them negative. Use negative words such as not and never . Use contractions in some of your sentences. The first one has been a for you.		
1.	Children like chocolate.		
	Children don't like chocolate.		
2.	John is my best friend.		
3.	I've got a new bike.		
4.	Everybody knows where I live.		
5.	There's some food in the refrigerator.		
6.	I saw the boy throw the stone.		
7.	We want to go to the ballgame.		
8.	Sam always tells the truth.		

Questions

There are two kinds of questions: **yes or no questions** and **question-word questions**.

yes or no questions

When you ask a yes or no question, you want the answer yes or the answer no. Use the verbs be, have and do along with helping verbs such as can, will and should when you ask these questions. Here are some examples of yes or no questions, with answers.

Is this your seat? May I sit here?

Yes. Yes.

Can you ride a bike? Don't you like pizza?

No. No.

Do you like swimming? Are we late?

Yes. No.

In questions, the **helping verb** comes **before** the subject. The **other verb** comes **after** the subject. The verb **be** also comes **before** the subject when it is an ordinary verb rather than a helping verb.

Here are some examples of statements and the questions you can make from them. Notice that the helping verbs are printed in bold and the subjects are in color.

statement	question
Dad is ill today.	Is Dad ill today?
She has finished her homework.	Has she finished her homework?
The cat doesn't like noise.	Doesn't the cat like noise?
Michael can ride a bike.	Can Michael ride a bike?
Sally could borrow your pencil.	Could Sally borrow your pencil?
You may leave now.	May I leave now?
I think it will rain tomorrow.	Do you think it will rain tomorrow?
I saw Tom at the football game.	Did you see Tom at the football game?
Miss Lee sang a song.	Did Miss Lee sing a song?
The computer needs to be repaired.	Does the computer need to be repaired?

Question-word questions

Use the question words what, which, who (sometimes whom), whose, when, where and how to ask for information. The verbs be, have and do, and helping verbs such as can, will and should are also used in questions.

The **helping verb** comes **before** the subject, as it does in yes or no questions. Here are some examples. Again, the helping verb is printed in bold and the subject is printed in color.

What is your name?

What date is it today?

Which boy is your brother?

Which house do you live in?

Who is the boy next to Alan?

Who (or Whom) did he ask?

Whose book is this?

When **can** I come to visit you?

When does the spring vacation start?

Where is the pencil that I left on my desk?

Where **do** the birds go when they fly away in winter?

How **can Grandma** read without her glasses?

How **does** a plane stay in the sky?

Sometimes the **wh-word** itself is the subject of the sentence. In this case, don't use **do** to form questions.

Who wants to come with me?

What caused the accident?

Which is the fastest car?

I've got my coat. Whose is this?

Question Tags

Sometimes people finish what they are saying with a short question. Why do they do this? Because they want to know if the person they are speaking to agrees with them. This short question is called a **question tag**. Look at the following sentence.

The weather is lovely today, isn't it?

The main part of the sentence is positive, but the **question tag** is negative. You expect the answer to a **negative question tag** to be **yes**. For example:

"The weather is lovely today, isn't it?" "Yes, it is."

Use a helping verb and the subject of the sentence to make the **question tag**. Notice that the subject has been replaced by a pronoun in the example sentences. The pronoun in the question tag refers to the subject printed in color.

Tom is older than you, isn't he?

Sally has got a dog, hasn't she?

Anna and I can go by train, can't we?

Peter and David should leave now, shouldn't they?

If the main part of the sentence has **I** am in it, use aren't **I** in the question tag.

I'm your best friend, aren't I?

I'm taller than Sumiko, aren't I?

If the main part of the sentence is negative, the **question tag** is positive. You expect the answer to **a positive question tag** to be **no**.

These questions aren't very difficult, are they?

You haven't read this book, have you?

Peter isn't as tall as I am, is he?

She isn't eight yet, is she?

There aren't many clouds in the sky, are there?

There isn't much wind today, is there?

There weren't any emails for me, were there?

Rewrite the following statements as **yes or no questions**. The first one has already been done for you.

1.	It is raining again.
	Is it raining again?
2.	She can speak Japanese.
3.	Margaret is at home.
4.	My mom works in an office.
5.	The teacher told the children a story.
6.	Philip has got a new bike.
7.	She is Sumiko's best friend.
8.	Tom could sit with David.
9.	Dad will help Jennifer with her homework.
10.	We will be late.

Choose one of the question words from the box to complete the sentences below. You may use some of the words more than once. The first one has been done for you.

what who when why which whose where how

- 1. Where are my keys?
- 2. _____ is the tall boy at the back of the class?
- 3. _____ time did they arrive?
- 4. _____ is the problem?
- 5. "_____ are we going to the zoo?" "Tomorrow."
- 6. _____ do you know the answer?
- 7. _____ do the stars twinkle?
- 8. _____ coat is this?
- 9. _____ would you like for dinner?
- 10. ____ did you open the door without a key?
- 11. _____ is your favorite singer?
- 12. _____ does this train leave?
- 13. _____ bike is that over there?
- 14. _____ cafe do you prefer?
- 15. ____ can we find a restaurant?

Complete the following sentences by adding a question tag. Remember that a positive sentence needs a **negative question tag**, and a negative sentence needs a **positive question tag**. The first one has been done for you.

1.	This is your house, <u>isn't it</u> ?		
2.	That isn't the right answer,?		
3.	Your sister is very pretty,?		
4.	Andrew can't ride a bike,?		
5.	You've already seen that movie,?		
6.	I'm lucky to have a friend like Alice,	_ ?	
7.	The tunnel was very dark,?		
8.	They didn't play very well,?		
9.	We shouldn't look at the answers first,	?	
10.	Aunt Sarah could come to our house for dinner,		?
11.	There was a bag in the car,?		
12.	Sally hasn't got a dog,?		
13.	We mustn't be late,?		
14.	There is a post office nearby,?		
15.	There were some people in the park,	?	
16.	We can stay an extra day,?		
17.	The journey won't take long,?		
18.	I'm your best friend,?		
19.	Andrew and Susan are your neighbors,	?	
20	You didn't see the dog in the garden	2	

11 Direct and Indirect Speech

Direct Speech

The exact words that someone says are called **direct speech**. **Quotation marks** " " are used to set off direct speech.

Mom said, "Where are my keys?"

"This ice cream is delicious," said Tom.

"Have you boys washed your hands?" asked Dad.

"Please get out of the car," the police officer ordered.

"What a beautiful dress!" said Sally.

Indirect Speech

- You can report what someone says without using their exact words. To do this, use a verb like **say**, **ask** or **tell**, followed by **that**. This is called **indirect speech**. There are several differences between a sentence with direct speech and a sentence with indirect speech.
 - You don't use quotation marks with indirect speech.
 - You change the tense of the verb.
 - You change the pronouns and determiners.

Here are some examples. The verb tenses that change are printed in bold and the pronouns and determiners that change are printed in color. Remember that the past tense of **can** is **could** and the past tense of **will** is **would**.

direct speech	indirect speech
Maggie said, "I feel ill."	Maggie said that she felt ill.
Sumiko said, "It's time to leave."	Sumiko said that it was time to leave.
"I can't find my book," said Alice.	Alice said that she couldn't find her book.
"John is hitting me ," said Peter.	Peter said that John was hitting him.
Dad said, "I haven't had my breakfast yet."	Dad said that he hadn't had his breakfast yet.
"My car won't start," said Mom.	Mom said that her car wouldn't start.

In indirect speech people often leave out the conjunction **that**.

Maggie said that she felt ill.

Sumiko said that it was time to leave.

Alice said that she couldn't find her book.

Peter said that John was hitting him.

Dad said that he hadn't had his breakfast yet.

When you are using indirect speech to report a statement that is still true now, you don't change the tense of the verb.

direct speech	indirect speech
John said , "My mom doesn't like fish."	John said that his mom doesn't like fish.
"I live in a house by the sea," said Anna.	Anna said that she lives in a house by the sea.
Dad said , "Paris is a beautiful city."	Dad said Paris is a beautiful city.

Indirect Commands

Use verbs like **order**, **tell** and **warn** to report orders and instructions. The construction **to** + **verb** or **not to** + **verb** may also be used.

direct speech	indirect speech
The teacher said, "Stop running in the corridor!"	The teacher ordered us to stop running in the corridor.
"Put your books away, children," said Mr. Park.	Mr. Park told the children to put their books away.
Dad said to David, "Please help me by washing the dishes."	Dad asked David to help him by washing the dishes.
Jack said to Maggie, "Please don't tell anyone my secret!"	Jack begged Maggie not to tell anyone his secret.
Miss Lee said to Alan, "Don't be late again tomorrow."	Miss Lee warned Alan not to be late again the next day.

Indirect Questions

The verb **ask** is usually used to report questions.

direct speech	indirect speech
Sally said, "Where is my backpack?"	Sally asked where her backpack was.
Peter said, "Have you finished your homework?"	Peter asked if I had finished my homework.

To report a question, put the subject **before** the verb or helping verb. Remember that the subject comes **after** the helping verb when you ask a question. Here are some examples. The subjects are printed in bold and the verbs are printed in color.

asking a question	reporting a question
"Where are they going ?"	I asked where they were going .
"Can Jack ride his bike?"	I asked if Jack could ride his bike.
"Did Miss Lee sing a song?"	I asked whether Miss Lee sang a song.
"Has she finished her homework?"	I asked if she had finished her homework.

To report a **question-word question**, use the same **question word** in direct speech.

direct speech	indirect speech
Mom said, "Where are your shoes?"	Mom asked where my shoes were.
Maggie said, " Who has taken my pen?"	Maggie asked who had taken her pen.
" What time does the show start?" asked Sue.	Sue asked what time the show started.
Peter said, " Why did you leave before the end of the movie?"	Peter asked why I left before the end of the movie.

When you are reporting **yes or no questions**, use **if** or **whether** after the verb.

direct speech	indirect speech
"Is it raining?" asked Tom.	Tom asked if it was raining.
Alice said, "Can you help us?"	Alice asked whether I could help them.
Dad said, "Is the train on time?"	Dad asked if the train was on time.

Exercise 1

Fill in the blank spaces with a **verb** in the correct tense. The first one has been done for you.

	direct speech	indirect speech
1.	"I am very tired," said Dad.	Dad said that hewas very tired.
2.	"You look very handsome, Mike," said Mom.	Mom told Mike that hevery handsome.
3.	The teacher said, "Sam has not made any mistakes."	The teacher said that Sam not made any mistakes.
4.	"I am losing my patience," said Mr. Carter.	Mr. Carter said that he losing his patience.
5.	"You can come to my house for dinner," Maggie told Jason.	Maggie told Jason that hecome to her house for dinner.
6.	Dad said, "Hurry up or we will be late."	Dad told us to hurry up or webe late.
7.	"The train is coming," said Peter.	Peter said that the traincoming.
8.	"I have cleaned up my room," said Kathleen.	Kathleen said that she cleaned up her room.
9.	The teacher said, "It is time to stop writing."	The teacher said that it time to stop writing.
10.	"I don't want to watch TV," said John.	John said that he want to watch TV.

Complete these indirect speech sentences with the correct **pronoun** or **determiner**. The first one has been done for you.

	direct speech	indirect Speech
1.	"My head is aching," said Sarah.	Sarah said that her head was aching.
2.	"I like your new bike,' Dan told me.	Dan told me that he likednew bike.
3.	Tom and Peter said, "We'll give you our seats."	Tom and Peter said that they would give us seats.
4.	"You can borrow my book," Michael	Michael said that I could borrow
	said.	book.
5.	"I haven't brushed my teeth," said	Paul said that he hadn't brushed
	Paul.	teeth.
6.	"You are late again," Mr. Chen told me.	Mr. Chen said that was late again.
7.	"We have finished our homework,"	The boys said that they had finished
	said the boys.	homework.
8.	Sue and Maggie said, "We want	Sue and Maggie said that
	to watch football on TV."	wanted to watch football on TV.
9.	"I don't like your green hair," said Uncle David.	Uncle David said that didn't like my green hair.
	Officie Duviu.	ince my green num.
10.	Dad said, "We'll have to phone for a	Dad said that would have to
	taxi."	phone for a taxi.

Rewrite the following sentences as **indirect questions** or **indirect commands**. The first one has been done for you.

1.	"Are you feeling ill?" Mom asked.
	Mom asked if I was feeling ill.
2.	"When will you finish the work?" Dad asked the plumber.
3.	The teacher said, "Open your books, children."
4.	"Turn the music down, Maggie," said Mom.
5.	"Please take your shoes off at the door, Tom," said Uncle David.
6.	"Have you read the Harry Potter books?" Michael asked.
7.	Jenny said, "Would you like some more orange juice, Peter?"
8.	"Don't be rude to your teacher, children," said the principal.
9.	"Write your name at the top of the page, everyone," said Miss Lee.
10.	"Does the ball belong to you boys?" the woman asked.

12 Punctuation

Punctuation Marks

Punctuation marks are signs such as periods, commas and question marks. They are used in sentences to make the meaning clear.

period •

Put a period at the end of a sentence.

Tim lent me his skateboard.

The children are playing in the garden.

The train arrived late.

It's not a very sunny day.



comma ,

Put a comma between items in a list.

You need paper, scissors and glue.

She likes reading, swimming, playing basketball and going to the movies.

Tom, May Ling, Sue and Christopher all went shopping together.

Put a comma **after yes and no**.

"Do you like football?" "Yes, I like it very much."

"Is this your house?" "Yes, it is."

"Is it still snowing?" "No, it's stopped."

"Has Sarah had breakfast yet?" "No, she hasn't."

You also put a comma before or after the name of the person you are speaking to.

Hello, Mr. Carter.

Miss Lee, can I borrow a pencil, please?

Goodbye, Andrew.

Commas are used before please and thank you.

Could you pass me that pencil, please?

"Would you like some more orange juice, David?" "Yes, please."

I've had enough to eat, thank you.

"Would you like another cupcake, Sally?" "No, thank you."

A comma is also used **between the parts of a place name**.

Chicago, Illinois

Tower Bridge, London

Athens, Georgia

the Lincoln Memorial, Washington DC

question mark ?

Write a question mark at the end of a question, instead of a period.

Can you hear me, children?

Who is that man talking to Dad?

Is there someone knocking at the door?

Didn't you read the sign?

Where is my schoolbag?

How many apples are left?

exclamation point!

Use an exclamation point at the end of a sentence that shows **a strong feeling** such as surprise or fear. An exclamation point is used instead of a period.

What a silly thing to do!

Help! A monster!

You're completely wrong! What a shame!

I told you not to go out on your own!

How sad!

You can also use exclamation points with strong orders.

Sit down!

Don't touch that knife!

Be quiet!

Give me that ball!

Leave that computer alone!

Do it now!

Exclamation points are usually used after interjections.

People often use just one or two words to express a sudden feeling such as **fear**, **happiness**, **surprise** or **anger**, or in greeting somebody. These short expressions are called **interjections**. Here are some examples:

Hello! Ouch!

Good morning! Hurray!

Good night! Help!

Well done! Look out!

Oh dear! Happy Birthday!

apostrophe ,

Use an apostrophe with **s** to show **who something belongs to**.

This is Michael's room.

This is my Dad's desk.

Are you Kathleen's mom?

This dog's tail is very long.

The teacher collects everyone's books at the end of the class.

Jack is going to his friend's house for lunch.

You also use an apostrophe to show where one or more letters are missing in a contraction.

I'm (= am) the boy who lives next door.

She's (= is) my best friend.

He's (= has) been to Europe twice.

We're (= are) going to the zoo today.

You're (= are) my favorite uncle.

I'd (= had) better go home now.

You've (= have) got dirt on your new shoes.

He'll (= will) lend you his bike.

quotation marks " "

Use quotation marks around **the exact words that someone says**. You put the mark "at the beginning of the words, and the mark "at the end.

Use a **comma** before the last quotation mark, to separate the words from the rest of the sentence.

```
"This bike is mine," said Susan.
```

Suppose the exact words that someone says come after the rest of the sentence. In this case put a **period** before the last quotation mark.

```
Dad said, "Come inside and have lunch."

"John," said Mom, "please turn your music down."
```

Put question marks and exclamation points in the same place as periods, before the last quotation mark.

```
"Is this the way to the station?" the man asked.

Sam said, "Can I borrow your pencil?"

"Don't do that!" said Mom.

John said, "What a great movie!"
```

colon:

When you are reading a playscript, notice the colon between the name of a character and the words that they speak.

```
Jack: What have you got in the bag?

Maggie: My swimming suit.

Jack: When are you going swimming?

Maggie: This afternoon. Would you like to come?
```

[&]quot;I would like some apple juice, please," said the little boy.

[&]quot;Let's play computer games," said James.

Capital Letter

Use a capital letter as the first letter of the first word in a sentence.

Dogs have wet noses.

Where is my ball?

That isn't fair!

This is my brother.

You need a racket if you're going to play tennis.

You also use a capital letter for the first letter of the **first word in direct speech**.

Sam said, "This is my brother."

"Where is my ball?" Tom asked.

Alice shouted, "That isn't fair!"

"You'll need a racket if you're going to play tennis," said Dad.

The word **I** is always written as a capital letter.

I'm really pleased with your work.

Do you know what I got for my birthday?

Paul and I asked if we could help.

Use a capital letter to begin the **names of people and places**.

J ohn	Australia	the S phinx
M ay L ing	G ermany	the T aj M ahal
David Beckham	the U nited S tates of A merica	the G rand C anyon
D r. R aj	Mexico City	the G reat W all of C hina
Miss Lee	B eijing	the P acific O cean
G randad	Buckingham Palace	M ount F uji

Uncle David the Statue of Liberty the Rio Grande

Professor Park the Erie Canal the Himalayas

You also use capital letters after the **initials** in someone's name.

T.K. Lee

J.K. Rowling

J.R.R. Tolkien

M.C. Hammer

The **days** of the week and **months** of the year begin with a capital letter.

Monday January July

Tuesday February August

Wednesday March September

Thursday April October

Friday May November
Saturday June December

Saturday June
Sunday

The names of **holidays** and **special celebrations** also begin with a capital letter.

Valentine's Day

Veterans' Day

Yom Kippur Halloween

Christmas Independence Day

Memorial Day Thanksgiving

Capital letters are also used in the **titles of books**, **films and plays**.

The Lady and the Tramp

Star Wars

Harry Potter and the Sorcerer's Stone

The Adventures of Sherlock Holmes

Alice in Wonderland

The Sword in the Stone

Hamlet, Prince of Denmark


Cats and Dogs

Universal World Atlas

Nationalities and languages also begin with a capital letter.

Australian **G**erman Indonesian **K**orean **S**panish French **E**gyptian Russian Hindu **J**apanese South African Chinese **E**nglish **B**ritish **P**akistani **C**antonese

You also use a capital letter for the first letter in words and phrases that you use for saying **hello** and **goodbye**.



Put the correct punctuation mark at the end of each sentence.

- 1. Sally is my sister's friend
- 2. What time is it
- 3. Don't speak to your mother like that
- 4. Good morning Did you sleep well
- 5. Oh dear Did he hurt himself

8. Shes my big brothers girlfriend.

- 6. Mom asked if I had cleaned my room
- 7. Help I'm falling
- 8. Could you open a window, please
- 9. He's very handsome, isn't he
- 10. What a lovely day

Exercise 2

Rewrite the following sentences by putting **commas** and **apostrophes** in the correct places.

This food is delicious isnt it?
 Hello David. Have you seen Toms new bike?
 "Good morning children" said Miss Lee.
 I cant speak French very well.
 Excuse me Mr. Chen. Could you help me with this question please.
 Sams mom bought rice eggs and flour.
 Yes thank you. Ive had a lovely day.

Put capital letters in the correct places as you rewrite these sentences.

1.	have you seen mr. chen?
2.	can I help with the cooking, mom?
3.	we went to paris for a holiday.
4.	"do you like my new car?" asked uncle david.
5.	we visited new york and saw the statue of liberty.
6.	my friend doesn't speak english.
7.	they spent christmas in london.
8.	we went to the library on thursday.
9.	were you born in june or july?
10.	have you read the lord of the rings by j.r.r. tolkien?
11.	they're going to italy next summer.
12.	have a good day, mrs. park.

A List of Irregular Verbs

Here is a table to remind you of the forms of irregular verbs.

Simple Present	Third Person Singular	Present Participle	Simple Past	Past Participle
be	am, is, are	being	was	been
beat	beats	beating	beat	beaten
become	becomes	becoming	became	become
begin	begins	beginning	began	begun
bend	bends	bending	bent	bent
bite	bites	biting	bit	bitten
blow	blows	blowing	blew	blown
break	breaks	breaking	broke	broken
bring	brings	bringing	brought	brought
build	builds	building	built	built
burn	burns	burning	burned	burned
burst	bursts	bursting	burst	burst
buy	buys	buying	bought	bought
catch	catches	catching	caught	caught
choose	chooses	choosing	chose	chosen
come	comes	coming	came	come
creep	creeps	creeping	crept	crept
cut	cuts	cutting	cut	cut
dig	digs	digging	dug	dug
do	does	doing	did	done
draw	draws	drawing	drew	drawn

Simple Present	Third Person Singular	Present Participle	Simple Past	Past Participle
drink	drinks	drinking	drank	drunk
drive	drives	driving	drove	driven
eat	eats	eating	ate	eaten
fall	falls	falling	fell	fallen
feed	feeds	feeding	fed	fed
feel	feels	feeling	felt	felt
fight	fights	fighting	fought	fought
find	finds	finding	found	found
fly	flies	flying	flew	flown
forget	forgets	forgetting	forgot	forgotten
freeze	freezes	freezing	froze	frozen
get	gets	getting	got	got
give	gives	giving	gave	given
go	goes	going	went	gone
grow	grows	growing	grew	grown
have	has	having	had	had
hear	hears	hearing	heard	heard
hide	hides	hiding	hid	hidden
hit	hits	hitting	hit	hit
hold	holds	holding	held	held
hurt	hurts	hurting	hurt	hurt
keep	keeps	keeping	kept	kept
kneel	kneels	kneeling	knelt	knelt
know	knows	knowing	knew	known
lay	lays	laying	laid	laid
lead	leads	leading	led	led

Simple Present	Third Person Singular	Present Participle	Simple Past	Past Participle
learn	learns	learning	learned	learned
leave	leaves	leaving	left	left
lend	lends	lending	lent	lent
let	lets	letting	let	let
lie	lies	lying	lay	lain
light	lights	lighting	lit/lighted	lit/lighted
lose	loses	losing	lost	lost
make	makes	making	made	made
meet	meets	meeting	met	met
pay	pays	paying	paid	paid
put	puts	putting	put	put
read	reads	reading	read	read
ride	rides	riding	rode	ridden
ring	rings	ringing	rang	rung
rise	rises	rising	rose	risen
run	runs	running	ran	run
say	says	saying	said	said
see	sees	seeing	saw	seen
sell	sells	selling	sold	sold
send	sends	sending	sent	sent
shake	shakes	shaking	shook	shaken
shine	shines	shining	shone	shone
shoot	shoots	shooting	shot	shot
show	shows	showing	showed	shown
shut	shuts	shutting	shut	shut
sing	sings	singing	sang	sung

Cimalo	Third Person	Present	Cimple	Past
Simple Present	Singular	Participle Participle	Simple Past	Participle Participle
sink	sinks	sinking	sank	sunk
sit	sits	sitting	sat	sat
sleep	sleeps	sleeping	slept	slept
smell	smells	smelling	smelled	smelled
speak	speaks	speaking	spoke	spoken
spend	spends	spending	spent	spent
spend	spreads	spreading	spread	spread
steal	steals	stealing	stole	stolen
stick	sticks	sticking	stuck	stuck
sweep	sweeps	sweeping	swept	swept
sweep	swells	swelling	swept	swollen
swim	swims	swimming	swam	swum
		J		
swing	swings	swinging	swung	swung
take	takes	taking	took	taken
teach	teaches	teaching	taught	taught
tear	tears	tearing	tore	torn
tell	tells	telling	told	told
think	thinks	thinking	thought	thought
throw	throws	throwing	threw	thrown
understand	understands	understanding	understood	understood
wake	wakes	waking	woke	woken
wear	wears	wearing	wore	worn
weep	weeps	weeping	wept	wept
win	wins	winning	won	won
write	writes	writing	wrote	written



BASIC ENGLISH GRAMMAR

for English Language Learners

Book 2

Beginning to intermediate students of all ages will greatly benefit from a clear understanding of English grammar basics. This is the ideal supplement to your language arts program whether your students are native English speakers or beginning English language learners. Skill-specific lessons make it easy to locate and prescribe instant reinforcement or intervention.

- Lessons are tightly focused on core concepts of grammar
- More than 80 practice exercises are included for ready reinforcement
- A wealth of examples are provided on every topic
- Concise explanations are bolstered by extra grammar tips and useful language notes

